

# **Express Checkout for Payflow**

Last updated: June 2013

Express Checkout for Payflow Document Number: 200042.en\_US-201306

© 2013 PayPal, Inc. All rights reserved. PayPal is a registered trademark of PayPal, Inc. The PayPal logo is a trademark of PayPal, Inc. Other trademarks and brands are the property of their respective owners.

The information in this document belongs to PayPal, Inc. It may not be used, reproduced or disclosed without the written approval of PayPal, Inc. Copyright © PayPal. All rights reserved. PayPal S.à r.I. et Cie, S.C.A., Société en Commandite par Actions. Registered office: 22-24 Boulevard Royal, L-2449, Luxembourg, R.C.S. Luxembourg B 118 349

Consumer advisory: The PayPal<sup>™</sup> payment service is regarded as a stored value facility under Singapore law. As such, it does not require the approval of the Monetary Authority of Singapore. You are advised to read the terms and conditions carefully.

Notice of non-liability:

PayPal, Inc. is providing the information in this document to you "AS-IS" with all faults. PayPal, Inc. makes no warranties of any kind (whether express, implied or statutory) with respect to the information contained herein. PayPal, Inc. assumes no liability for damages (whether direct or indirect), caused by errors or omissions, or resulting from the use of this document or the information contained in this document or resulting from the application or use of the product or service described herein. PayPal, Inc. reserves the right to make changes to any information herein without further notice.

# Contents

Preface	
	Intended Audience
	Related Documentation
	How to Contact Customer Support
	Document History
Chapter	1 Express Checkout Processing Flow
	What Is Express Checkout?
	How Express Checkout Works
	Express Checkout Flow
	Express Checkout ACTION Values
	Express Checkout Token
	Express Checkout Sale Transaction Example
	Set Express Checkout (ACTION=S)
	Redirecting the Buyer to PayPal
	Get Express Checkout Details (ACTION=G)
	Redirecting the Buyer to Your Website
	Do Express Checkout Payment (ACTION=D)
	Other Express Checkout Concepts
	Obtaining the Buyer's Telephone Number During Checkout
	Eliminating Your Order Review Page
	Pending Responses
Chapter	2 Billing Agreements and Reference Transactions
	About Reference Transactions
	About Billing Agreements
	About Billing Types
	Ways To Obtain a BAID
	Obtaining the BAID With Express Checkout Purchase
	Example of Obtaining the BAID With Express Checkout Purchase
	Obtaining the BAID Without Express Checkout Purchase
	Example of Obtaining the BAID Without Express Checkout Purchase

	Updating a Billing Agreement       29         Example of Updating a Billing Agreement       29
	Using Reference Transactions
	Reference Transaction Request Passing the BAID
	Reference Transaction Request Passing the PNREF Value as ORIGID
Chapter	3 Express Checkout Transaction Types
	Honor Period and Authorization Period
	Payment Transaction Types
	Sale
	Authorization
	Order
	Do Reauthorization.
	Do Authorization
	Delayed Capture
	Complete Capture
	Partial Capture
	Void
	Credit
Chapter	
Chapter	
Chapter	4 Transaction Responses
Chapter	4       Transaction Responses
Chapter	4       Transaction Responses       .
Chapter	4       Transaction Responses       .
Chapter	4       Transaction Responses
Chapter Chapter	4       Transaction Responses
	4       Transaction Responses
	4       Transaction Responses       .41         Response Parameters       .41         Address Verification Service Responses From PayPal       .42         Card Security Code Results       .43         Normalized Results       .43         PayPal Card Security Code Results       .44         PNREF Value       .44         PNREF Format       .44         RESULT Values and RESPMSG Text       .45         RESULT Values for Transaction Declines or Errors       .45         5       Express Checkout Testing       .51
	4       Transaction Responses       .41         Response Parameters       .41         Address Verification Service Responses From PayPal       .42         Card Security Code Results       .43         Normalized Results       .43         PayPal Card Security Code Results       .44         PNREF Value       .44         PNREF Format       .44         RESULT Values and RESPMSG Text       .45         RESULT Values for Transaction Declines or Errors       .45         5       Express Checkout Testing       .51

Testing Your Integration Using the PayPal Simulator
Appendix A Express Checkout Parameter Reference
Connection Parameter Descriptions
User Parameter Descriptions
Express Checkout Parameter Descriptions
Set Express Checkout Request Parameter Descriptions
Set Express Checkout Response Parameter Descriptions 61
Get Express Checkout Details Request Parameter Descriptions 62
Get Express Checkout Details Response Parameter Descriptions 62
Do Express Checkout Payment Request Parameter Descriptions
Do Express Checkout Payment Response Parameter Descriptions
Do Authorization Parameter Descriptions
Do Reauthorization Parameter Descriptions.
Void Parameter Descriptions
Credit Parameter Descriptions
Delayed Capture Parameter Descriptions
Billing Agreement Parameter Descriptions
Create Customer Billing Agreement Request Parameters
Create Customer Billing Agreement Response Parameters
Update Customer Billing Agreement Request Parameters
Update Customer Billing Agreement Response Parameters
Reference Transaction Parameter Descriptions
Reference Transaction Request Parameters
Reference Transaction Response Parameters
Appendix B Currency Codes
Appendix C Country Codes
Index



# Preface

# **Intended Audience**

This guide assumes that its readers:

- Are experienced web or application developers
- Have a background in payments services
- Are developing payment services applications that are integrating Express Checkout to process transactions to be sent over the Payflow gateway

# **Related Documentation**

For additional information on Payflow documentation, go to the <u>Integraion Guides</u> page, and for the Payflow SDKs go to <u>http://paypal.github.io/</u>.

# How to Contact Customer Support

For problems with transaction processing or your connection to the server, contact Customer Support by opening a ticket on the under Contact Support tab at <u>http://www.paypal.com/mts</u>.

# **Document History**

Date	Description
June 2013	Updated the description of the REQBILLINGADDRESS field in the Set Express Checkout request parameters table.
	Updated URLs.
	Updated the account creation instructions in the Testing Your
	Integration Using the Sandbox section.
April 2012	Updated references to Website Payments Pro to PayPal Payments Pro.
October 2009	Updated currency codes.

TABLE 3.	1 Do	cument	history
----------	------	--------	---------

Date	Description
August 2009	Revised and updated.
	Added reference transactions and RecurringPayments billing
	type.
	Revised billing agreements.
	Removed PayPal Button Placement.
	Added "Eliminating Your Order Review Page" to Chapter 1, "Express
	Checkout Processing Flow."
June 2009	Added SHIPTONAME parameter.
May 2009	Updated to correct for technical inaccuracies.
April 2009	Added creating billing agreements for setting up Recurring Payments
	through Express Checkout.
	Added order line-item details parameters.
	Updated with PHONENUM parameter in Set Express Checkout request.

TABLE 3.1 Document history

# Express Checkout Processing Flow

This chapter describes Express Checkout processing:

- "What Is Express Checkout?" on page 9
- "How Express Checkout Works" on page 9
- "Express Checkout Flow" on page 11
- "Express Checkout Sale Transaction Example" on page 12
- "Other Express Checkout Concepts" on page 16

# What Is Express Checkout?

Express Checkout is PayPal's method of payment. It offers your buyers an easy, convenient checkout experience by letting them use shipping and billing information stored securely at PayPal to check out, so they don't have to re-enter it on your website.

Like other Payflow transactions, Express Checkout transaction requests send data as namevalue pair parameters, and include this basic set of required parameters:

- Connection parameters
- User parameters
- Transaction type (TRXTYPE) such as Sale (TRXTYPE=S), Authorization (TRXTYPE=A), or Order (TRXTYPE=0)
- Tender type, which is always PayPal (TENDER=P)

# **How Express Checkout Works**

The figure below summarizes the Express Checkout flow.

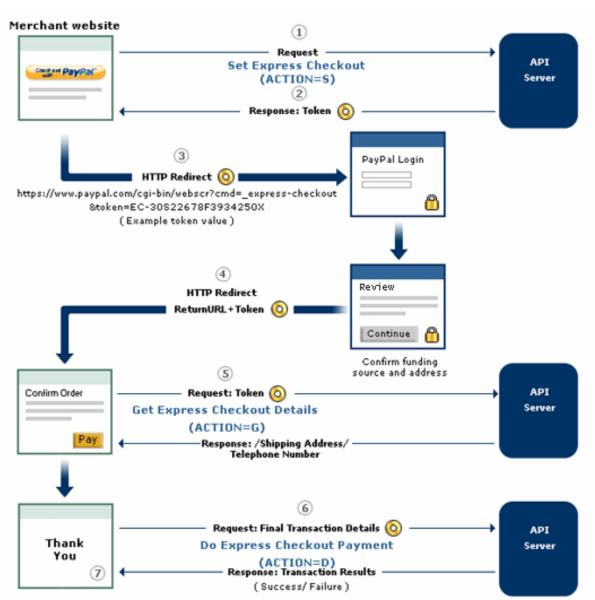


FIGURE 1.1 Express Checkout flow

The figure shows a typical set of web pages representing a merchant's website. (The web page layout may differ somewhat from your own web design.) The buyer uses the PayPal logo to choose PayPal as their method of payment. Express Checkout gives you the flexibility to place the PayPal logo at two points in the checkout flow:

- On your Shopping Cart page at the start of checkout, as shown
- On your Payment Methods page with other billing options

The numbered callouts in the figure correspond to the numbered events described below.

- 1. On your website, your buyer checks out either by clicking the **Check out with PayPal** button from your Shopping Cart page (as shown in the figure layout) or by selecting PayPal from your Payment Methods page. This buyer action triggers the call to the Set Express Checkout request.
- **2.** The server responds to the request by returning a *token* or string value to your website. In the figure above, the token is represented by an orange "donut." The token keeps track of your buyer throughout the checkout process.
- **3.** You direct your buyer to the PayPal site, where they log in, select a funding source, and confirm contact and shipping information. Express Checkout includes parameters that you can use to customize the PayPal pages so they match characteristics of your own website. For example, you can provide your own logo and colors.
- **4.** When your buyer clicks the **Continue** button, PayPal sends the buyer back to your site at the return URL you specified in the Set Express Checkout request. The token is appended to the URL to identify the buyer.
- **5.** Optionally you can send the Get Express Checkout Details request to obtain details about your buyer such as the buyer's telephone number and shipping address. You send the token to identify the buyer. The server returns the requested information.
- 6. When your buyer clicks the **Pay** button, you send the Do Express Checkout Payment request to perform the actual payment transaction.
- 7. The server returns the transaction result.

# **Express Checkout Flow**

Through a set of name-value pair parameters, you provide Express Checkout transaction data to the server. The server responds with RESULT and RESPMSG values, along with other response parameter data about the transaction.

Unlike most Payflow transactions, which consist of a single request call, Express Checkout is a three-step process where the second step is optional:

- 1. Set Express Checkout sets up the data about the transaction and controls what is displayed to the buyer on the PayPal site when the buyer chooses PayPal at checkout.
- **2.** Get Express Checkout Details is an optional request enabling you to obtain information about the transaction for display on your own website.
- 3. Do Express Checkout Payment performs the actual money transfer.

This guide refers to this request sequence and the resulting buyer experience as the *Express Checkout flow*.

# **Express Checkout ACTION Values**

To identify each request in the Express Checkout flow, you pass the appropriate ACTION parameter. The table below shows the value of ACTION for each Express Checkout request.

TABLE 1.1	ACTION	values	for	Express	Checkout
-----------	--------	--------	-----	---------	----------

Request	ACTION value
Set Express Checkout	ACTION=S
Get Express Checkout Details	ACTION=G
Do Express Checkout Payment	ACTION=D

#### Express Checkout Token

The TOKEN value returned in the response to Set Express Checkout associates the buyer with this particular Express Checkout flow. You pass it back to the server in these Express Checkout requests:

- In the HTTP request to redirect the buyer's browser to the PayPal web site
- In the Get Express Checkout Details request to obtain the buyer's shipping information
- In the Do Express Checkout Payment request to carry out the transaction

# **Express Checkout Sale Transaction Example**

This section describes the Express Checkout flow in greater detail using a Sale transaction as the example. See Appendix A, "Express Checkout Parameter Reference," for detailed descriptions of all required and optional Express Checkout transaction parameters.

- Set Express Checkout (ACTION=S)
- Redirecting the Buyer to PayPal
- Get Express Checkout Details (ACTION=G)
- Redirecting the Buyer to Your Website
- Do Express Checkout Payment (ACTION=D)

#### Set Express Checkout (ACTION=S)

The Set Express Checkout request passes the transaction details from your website to PayPal when a buyer chooses to pay with PayPal.

Set Express Checkout requires that you pass data for the following parameters.

- ACTION
- AMT

- RETURNURL
- CANCELURL

This is an example Set Express Checkout request for a Sale transaction:

```
TRXTYPE=S
&ACTION=S
AMT=35.00
&CANCELURL=http://www.order_page.com
&CUSTOM=TRVV14459
&EMAIL=buyer_name@abc.com
&PARTNER=partner
&PWD=password
&RETURNURL=http://www.confirmation_page.com
&TENDER=P
&USER=user
&VENDOR=vendor
```

**NOTE:** It is strongly recommended that RETURNURL be the URL of the final review page on your website where the buyer confirms the order and payment. Likewise, CANCELURL should be the URL of the original page on your website where the buyer initially chose to use PayPal.

This is a response to the request:

RESULT=0 &RESPMSG=Approved &TOKEN=EC-17C76533PL706494P

RESULT and RESPONSE values are returned with all transactions. In a successful response, the value of RESULT is 0. For details on the set of response parameters generally passed back in transactions, see Chapter 4, "Transaction Responses." The TOKEN value returned associates this buyer with this particular Express Checkout flow.

#### Redirecting the Buyer to PayPal

After your buyer clicks the PayPal button and you submit the Set Express Checkout request, you will want to automatically direct your buyer to the PayPal website. The redirect URL for this is:

https://www.paypal.com/cgi-bin/webscr?cmd=\_express-checkout&token=<TOKEN>

TOKEN is the value returned in the Set Express Checkout response.

**NOTE:** Express Checkout has a variation on this redirect URL (called useraction) that allows you to bypass the call to Get Express Checkout Details and to change the text of the button displayed on the PayPal website from "Continue" to "Pay Now." For more information, see "Eliminating Your Order Review Page" on page 17.

PayPal recommends that you use the HTTPS response 302 "Object Moved" with your URL as the value of the Location header in the HTTPS response. Alternately, you can generate a web page for your buyer that includes a META REFRESH tag in the header. An example is shown

below. Remember to replace <TOKEN> with the token value that you received in the Set Express Checkout response.

The following example uses the META REFRESH tag.

<html>

<head>

```
<META HTTP-EQUIV="Refresh"CONTENT="0;URL=https://www.paypal.com/cgi-
bin/webscr?cmd=_express-checkout&token=<TOKEN>">
</head>
```

<body>

```
<!-- Most buyers will see the text below for less than a second. -->
<!-- Some browser types (example, cell phone)do not support META refresh tags. -->
<a href="https://www.paypal.com/cgi-bin/webscr?cmd=_express-
```

```
checkout&token=<TOKEN>"Click here if you are not redirected to PayPal within 5
seconds.</a>
</body>
</html>
```

### Get Express Checkout Details (ACTION=G)

The Get Express Checkout Details request enables you to retrieve the buyer's billing information, such as the shipping address and email address. If you use Get Express Checkout Details, you need to pass data for these parameters.

- ACTION
- TOKEN

The following is an example Get Express Checkout Details request:

TRXTYPE=S &VENDOR=vendor &USER=user &PWD=pwd &TENDER=P &PARTNER=partner &ACTION=G &TOKEN=EC-17C76533PL706494P

The following is the Get Express Checkout Details response:

RESULT=0 &RESPMSG=Approved &AVSADDR=Y &TOKEN=EC-17C76533PL706494P &PAYERID=FHY4JXY7CV9PG &EMAIL=buyer name@aol.com &PAYERSTATUS=verified &FIRSTNAME=J &LASTNAME=Smith &CUSTOM=TRVV14459 &BUSINESS=Monroe Creek Regional Interiors &SHIPTONAME=J Smith &SHIPTOSTREET=5262 Green Street #8 &SHIPTOCITY=San Jose &SHIPTOSTATE=CA &SHIPTOZIP=95148 &SHIPTOCOUNTRY=US

# **Redirecting the Buyer to Your Website**

PayPal redirects the buyer back to your website at the location you specified in the RETURNURL parameter to Get Express Checkout request. To the URL string, PayPal appends the TOKEN and PAYERID name-value pairs, as shown below:

http://[RETURNURL]/?token=<TOKEN>&PayerID=<PAYERID>

You need to pass the PAYERID in the Do Express Checkout Payment request.

# Do Express Checkout Payment (ACTION=D)

The Do Express Checkout Payment request performs the actual money transfer of the Sale transaction.

Do Express Checkout Payment request requires that you pass data for these parameters.

- ACTION
- TOKEN
- PAYERID
- AMT

The following is an example Do Express Checkout Payment request:

TRXTYPE=S &VENDOR=vendor &USER=user &PWD=pwd &TENDER=P PARTNER=partner &ACTION=D &TOKEN=EC-17C76533PL706494P &PAYERID=FHY4JXY7CV9PG &AMT=35.00

The following is an example response:

RESULT=0 &PNREF=EFHP0CDBF5C7 &RESPMSG=Approved &AVSADDR=Y &TOKEN=EC-17C76533PL706494P &PAYERID=FHY4JXY7CV9PG &PPREF=2P599077L3553652G &PAYMENTTYPE=instantonly

The response returns a 12-character PNREF (Payflow Transaction ID) that is used to identify this transaction in PayPal reports.

# **Other Express Checkout Concepts**

The following topics are related to processing Express Checkout transactions.

- "Obtaining the Buyer's Telephone Number During Checkout" on page 16
- "Pending Responses" on page 17
- "Eliminating Your Order Review Page" on page 17

## **Obtaining the Buyer's Telephone Number During Checkout**

You have three options regarding the buyer's contact telephone number. You can choose to:

- Not request the contact telephone number (default)
- Request the contact telephone number as an optional field
- Require that the buyer enter their contact telephone number to proceed.

If you choose to require the buyer provide a telephone number, a telephone number displays in the Contact Information on the PayPal Review page during checkout. Help text tells the buyer how to change the number displayed to their own number.

To choose one of the three preceding options:

**1.** Log in to your PayPal account.

- 2. From the Profile tab, click Website Payments Preferences.
- **3.** Choose from the three options for handling the contact telephone number at the bottom of the page.

## **Eliminating Your Order Review Page**

You can make checkout appear to complete on the PayPal website rather than on your own and, therefore, eliminate the need for an Order Review page on your site. (Of course, when the buyer returns from PayPal, you still call the Do Express Checkout Payment request to complete the transaction.) In this situation, you would want the button text on the PayPal Review page to appear as "Pay Now" rather than "Continue."

You control the button text through the value of the useraction variable. You set this variable on the PayPal URL to which you redirect the buyer after calling Set Express Checkout.

**NOTE:** As a best practice, you should incorporate the "Pay Now" button text in the Express Checkout flow that redirects the buyer to PayPal from your shopping cart at the start of checkout.

Values and resulting button text are described below:

- If you do not set useraction or you set useraction to continue, PayPal displays the button text "Continue."
- If you set useraction to commit, PayPal displays the button text "Pay Now."

To display the "Pay Now" button text, for example, append &useraction=commit to the redirect URL string as shown below where *tokenvalue* is the token value returned in the Set Express Checkout response.

"https://www.paypal.com/cgi-bin/webscr?cmd=\_expresscheckout&token=*tokenvalue*&useraction=commit"

#### **Pending Responses**

If the Do Express Checkout Payment PENDINGREASON response is a value other than none or completed, the payment is pending. Typically, this means the buyer has paid with an eCheck. In such a case, funds are not guaranteed, and you should not ship or deliver items or services until the payment has successfully completed.

**NOTE:** PayPal recommends that you block eChecks as a payment method in your PayPal account profile if you are unable to handle pending state payments.

To find out the status of a pending payment, you can:

- Submit an Inquiry transaction.
- Check the status from the PayPal User Interface. See PayPal online help for details.

# **Billing Agreements and Reference Transactions**

This chapter describes how you can automatically bill a buyer's PayPal account based on buyer information you obtained in a previous transaction. To perform this type of transaction you first must obtain a billing agreement between you and the buyer.

- "About Reference Transactions" on page 19
- "About Billing Agreements" on page 20
- "Ways To Obtain a BAID" on page 20
- "Obtaining the BAID With Express Checkout Purchase" on page 21
- "Obtaining the BAID Without Express Checkout Purchase" on page 25
- "Updating a Billing Agreement" on page 29
- "Using Reference Transactions" on page 30

**IMPORTANT**: You must be enabled by PayPal to use reference transactions. Contact PayPal for details.

# About Reference Transactions

A *reference transaction* takes existing billing information already gathered from a previously authorized transaction and reuses it to charge the buyer in a subsequent transaction.

Before you can use a reference transaction, you must set up a billing agreement with the buyer. (See About Billing Agreements.) When you obtain the billing agreement, you can withdraw funds from the buyer's PayPal account without manual intervention using a reference transaction. You can only use reference transactions with Authorization or Sale transactions (TRXTYPE is A or S).

To enable line-item support in reference transactions, which includes the parameters below, you must contact Merchant Technical Support at <u>http://www.paypal.com/mts</u>:

- L NAMEn
- L\_DESCn
- L\_COSTn
- L\_TAXAMT*n*
- L\_QTYn

# **About Billing Agreements**

A *billing agreement* allows PayPal to withdraw funds from the buyer's PayPal account without requiring the buyer to log in to PayPal. Billing agreements are maintained by PayPal.

You must establish a billing agreement with a buyer if, for example, you and the buyer agree that you will bill that buyer on a regularly scheduled basis such as monthly for a magazine subscription. Before a billing agreement can take effect, the buyer must log in to PayPal once to consent to it. With buyer consent, PayPal creates a *billing agreement ID* (BAID) to represent the agreement. You pass the BAID in subsequent requests to bill the buyer. PayPal withdraws funds without requiring the buyer to log in. A billing agreement is good until you or the buyer cancels it.

A buyer may have multiple magazine subscriptions, each with a separate billing agreement. In such cases, be sure to associate each transaction with the correct billing agreement.

# About Billing Types

To specify how the buyer will be billed, you set the billing type in the call to Set Express Checkout. Table 2.1 describes the values of this parameter:

Value	Description
MerchantInitiatedBilling	Use to obtain a BAID in the Express Checkout flow. To initiate billing the buyer one or more times, call Do Express Checkout Payment outside the Express Checkout flow and pass the BAID to bill the buyer.
RecurringBilling	Use to obtain a BAID for creating a recurring billing profile to bill the buyer on a recurring basis. See the <u>Payflow Pro</u> <u>Recurring Billing Service User's Guide</u> for details on using the BAID to create a recurring billing profile.
RecurringPayments	Use to obtain a TOKEN for creating a recurring payments profile to bill the buyer on a recurring basis.
	NOTE: This billing type does not create a BAID. See <u>PayPal</u> <u>Payments Pro Payflow Edition - Recurring Payments</u> <u>Developer's Guide</u> for details on using this billing type value to create a Recurring Payments profile.

TABLE 2.1 Billing type values

# Ways To Obtain a BAID

You can obtain a BAID whether or not the buyer logs in to PayPal to make a purchase. The following sections describe how.

• When the buyer is making a purchase

Say that you have implemented Express Checkout on your website. The buyer logs in to purchase an item of merchandise and chooses PayPal to pay for it. In the normal Express Checkout flow, the buyer is then redirected to PayPal to log in to verify their billing information. If the buyer approves payment on the PayPal Review page, you receive the billing agreement as part of the transaction. You can use that billing agreement later to bill the buyer a set amount on a recurring basis, such as once-a-month, for future purchases. The buyer doesn't need to log into PayPal each time to make a payment.

• When the buyer is not making a purchase

Typically, the buyer chooses a billing agreement without making a purchase when they subscribe for merchandise they will pay for on a recurring schedule. If, for example, the buyer logs in to your website to order a magazine subscription, you set up an agreement to bill the buyer on a scheduled basis—say, once a month. In the billing agreement flow without purchase, the buyer is redirected to PayPal to log in. On the PayPal site, they consent to the billing agreement. Next month, when you send the buyer the first magazine issue, the billing agreement authorizes you to start charging the buyer's PayPal account on the agreed upon recurring basis without having the buyer log in to PayPal.

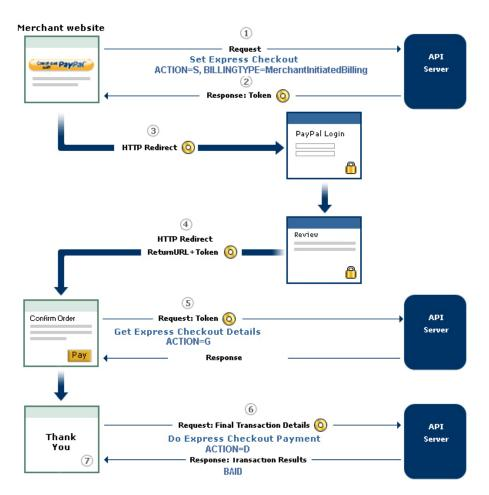
The following pages describe ways to obtain a BAID:

- "Obtaining the BAID With Express Checkout Purchase" on page 21
- "Obtaining the BAID Without Express Checkout Purchase" on page 25

# **Obtaining the BAID With Express Checkout Purchase**

To set up the billing agreement and obtain the BAID when the buyer makes an Express Checkout purchase from your website, you need only provide additional parameters and values in the Express Checkout calls. Figure 2.1 summarizes the flow. 2

FIGURE 2.1 Obtaining the BAID with Express Checkout purchase



The message flow consists of the following comments, which correspond to the circled numbers in Figure 2.1. The comments pertain specifically to setting up a billing agreement and obtaining a BAID.

- 1. When the buyer chooses to set up a billing agreement, call the Set Express Checkout request (ACTION=S) and pass the following information about the agreement:
  - The billing type (required)
  - A description of the goods or services associated with the agreement (optional)
  - The type of PayPal payment you require (optional)
  - A string for your use in any way (optional)
- 2. PayPal returns a TOKEN that you use in subsequent steps.
- **3.** After the buyer clicks the PayPal button and you submit the Set Express Checkout request, you will want to automatically direct your buyer to the PayPal website to log in or set up a

PayPal account. The redirect URL for this is shown below. TOKEN is the value returned in the Set Express Checkout response.

```
https://www.paypal.com/cgi-bin/webscr?cmd=_express-
checkout&token=<TOKEN>
```

When the buyer logs in, the buyer is presented with a PayPal Review page, such as the example page shown in Figure 2.2.

#### FIGURE 2.2 PayPal Review page

#### Miata Auto Service

Payment For:	This is the description of the item		
	e, I authorize Miata Auto Service to charge Inship with the merchant. PayPal will not s		
Credit Card:	Visa XXXX-XXXX-XXX-9276 This credit card transaction will appe: <u>Change</u>	ar on your bill as "MIATAAUTOS	E".
PayPal Plus Credit Card:	Receive extended protect	tion on purchases made via PayPal	. <u>See eligibilty</u>
Shipping Address:	111 Street address Santa Clara, CA 950501 United States <u>Change</u>		
Contact Information:	uspersonal@paypal.com		
	Agree and Continue Return to <u>Miata Auto Service</u> .		

- 4. PayPal redirects the buyer's browser to your return page.
- **5.** Call the Get Express Checkout Details request (ACTION=G) to obtain information about the buyer and the buyer's checkout status. PayPal returns checkout details, including whether the billing agreement was accepted.
- **6.** Call the Do Express Checkout Payment request (ACTION=D) to complete the purchase.
- 7. PayPal returns information about the purchase. If the required billing agreement information was passed, PayPal returns a BAID. Save the BAID to implement Payflow reference transactions.

2

# **Example of Obtaining the BAID With Express Checkout Purchase**

This section provides an example of Express Checkout Authorization request and response name-value pair strings, illustrating the billing agreement parameters. Billing agreement parameters are shown in boldface.

#### Set Express Checkout Request (ACTION=S)

The following is an example of a Set Express Checkout request:

PARTNER=partner &VENDOR=vendor &PWD=password &USER=user &TRXTYPE=A &ACTION=S &TENDER=P &RETURNURL=http://return.com &CANCELURL=http://cancel.com&AMT=10.00 &BA\_DESC=purchase Time Magazine &BILLINGTYPE=MerchantInitiatedBilling &BA\_CUSTOM=add magazine subscription &PAYMENTTYPE=any

#### Set Express Checkout Response

RESULT=0 &RESPMSG=Approved &CORRELATIONID=ec093d08c9f39 &TOKEN=EC-36X58962RS656712N

#### Get Express Checkout Details Request (ACTION=G)

The following request contains no new parameters:

PARTNER=partner &VENDOR=vendor &PWD=password &USER=user &TRXTYPE=A &ACTION=G &TENDER=P &TOKEN=EC-36X58962RS656712N

#### Get Express Checkout Details Response

RESULT=0 &RESPMSG=Approved &TOKEN=EC-F3BQJQG7UGVDL754 &CORRELATIONID=9c3706997455e &EMAIL=jsmith@paypal.com &PAYERSTATUS=verified &FIRSTNAME=Joe &LASTNAME=Joe &LASTNAME=Smith &SHIPTONAME=Joe Smith &SHIPTOSTREET=111 Main St &SHIPTOCITY=San Jose &SHIPTOSTATE=CA &SHIPTOZIP=95100 &SHIPTOCOUNTRY=US

#### Do Express Checkout Payment Request (ACTION=D)

PARTNER=partner &VENDOR=vendor &PWD=password &USER=user &TRXTYPE=A &ACTION=D &TENDER=P &AMT=10.00 &TOKEN=EC-36X58962RS656712N &PAYERID=J5MSNK7FP5KA8

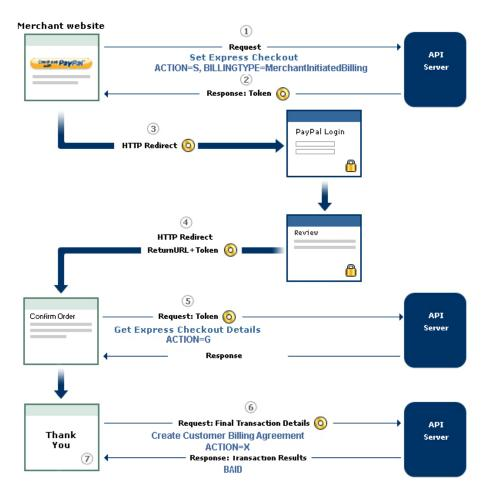
#### **Do Express Checkout Payment Response**

The response returns the BAID: RESULT=0 &PNREF=E24P0A03B013 &RESPMSG=Approved &TOKEN=EC-11X52562RT656789N &PPREF=440000000180903 &CORRELATIONID=3a3204997455r **&BAID=B-12345678901234567** &PAYMENTTYPE=any &PENDINGREASON=authorization

# **Obtaining the BAID Without Express Checkout Purchase**

To set up the billing agreement and obtain the BAID without the buyer making an Express Checkout purchase from your website, you add one new request to create the billing agreement to your current Express Checkout integration. Figure 2.3 summarizes the flow. 2





The message flow consists of the following comments, which correspond to the circled numbers in Figure 2.1. The comments pertain specifically to setting up a billing agreement and obtaining a BAID.

- 1. When the buyer chooses to set up a billing agreement, call the Set Express Checkout request (ACTION=S) and pass information about the agreement:
  - The billing type (required)
  - A description of the goods or services associated with the agreement (optional)
  - The type of PayPal payment you require (optional)
  - A string for your use in any way (optional)
- **NOTE:** Even though the buyer is not making a purchase in this flow, provide a value for AMT, for example, AMT=0.00.
- 2. PayPal returns a TOKEN that you use in subsequent steps.

**3.** Redirect the buyer's browser to PayPal to allow the buyer to log in to PayPal or set up a PayPal account. After the buyer clicks the PayPal button and you submit the Set Express Checkout request, you will want to automatically direct your buyer to the PayPal website. The redirect URL for this is shown below. TOKEN is the value returned in the Set Express Checkout response.

https://www.paypal.com/cgi-bin/webscr?cmd=\_expresscheckout&token=<TOKEN>

The buyer is presented with a PayPal Review page, such as the example page shown in Figure 2.4. The buyer *must* click **Agree and Continue** for steps 5 through 8 below to occur.

#### FIGURE 2.4 PayPal Review page

Review your info	mation PayPal Secure Paymen
After clicking Agree and (	Continue you will be re-directed to jimmie logan's Test Store.
<u>View PayPal policies</u> and	I your payment source rights.
Payment Method:	Available Funding Sources
Contact Information:	jsmith@paypal.com 408-678-0945
	<u>Change</u> (jimmie logan's Test Store requires a phone number to complete this order.)
	I authorize jimmie logan's Test Store to charge the available funding sources in my PayPal account based on PayPal's default preferences for future payments. PayPal will not share my financial information with this merchant. <u>How does it work?</u>

#### jimmie logan's Test Store

- 4. PayPal redirects the buyer's browser to your return page.
- **5.** Call the Get Express Checkout Details request (ACTION=G) to obtain information about the buyer. PayPal returns the buyer information, including whether the billing agreement was accepted.
- 6. Call the Create buyer Billing Agreement request (ACTION=X) to obtain the BAID.
- 7. PayPal returns a BAID. Save the BAID to implement Payflow reference transactions.

# **Example of Obtaining the BAID Without Express Checkout Purchase**

This section provides an example of obtaining the BAID. The billing agreement parameters (and AMT, which must be 0) are shown in boldface.

#### Set Express Checkout Request (ACTION=S)

The following is an example of a Set Express Checkout request that passes billing agreement parameters:

**IMPORTANT**: Even though no payment is sent, the value of **TRXTYPE** must be **A** in the request strings.

PARTNER=partner &VENDOR=vendor &PWD=password &USER=user &TRXTYPE=A &ACTION=S &TENDER=P &RETURNURL=http://return.com &CANCELURL=http://cancel.com &AMT=0.00 &BA\_DESC=purchase Time magazine &BILLINGTYPE=MerchantInitiatedBilling &PAYMENTTYPE=any &BA CUSTOM=magazine subscription

#### Set Express Checkout Response

RESULT=0 &RESPMSG=Approved &TOKEN=EC-36X58962RS656712N &CORRELATIONID=a398b1f35ebfa

#### Create Customer Billing Agreement Request (ACTION=X)

The Create Customer Billing Agreement request passes the TOKEN returned in the Set Express Checkout response:

PARTNER=partner &VENDOR=vendor &PWD=password &USER=user &TRXTYPE=A &ACTION=X &TENDER=P &TOKEN=EC-36X58962RS656712N

#### **Create Customer Billing Agreement Response**

The response returns the BAID:

```
RESULT=0
&PNREF=E24P0A03B013
&RESPMSG=Approved
&TOKEN=EC-36X58962RS656712N
&PPREF=4400000000180903
&CORRELATIONID=3a3204997455r
&BAID=B-12345678901234567
```

# **Updating a Billing Agreement**

You can use the Update Billing Agreement request to cancel the billing agreement or update the billing agreement description.

Some points to note:

- *Do not* pass TRXTYPE with this transaction.
- BAID is the only required parameter (ACTION=U).
- The only value you can pass for BA\_STATUS is cancel to change the billing agreement status.
- You can change the billing agreement description by entering a different string value for BA\_DESC.
- The response does not return a PNREF.

PayPal responds with the BAID and other information about the buyer whose agreement was updated.

Although a buyer can log in to PayPal to manage agreements, the Update Billing Agreement request enables the buyer to cancel an agreement from your website without logging in to PayPal. You can provide your own page for maintaining agreements with the buyer.

# **Example of Updating a Billing Agreement**

The following is an example of updating a billing agreement description. Billing agreement parameters are shown in boldface:

#### Request

```
PARTNER=partner
&VENDOR=vendor
&PWD=password
&TENDER=P
&USER=user
&ACTION=U
&BA_DESC=Description
&BAID=B-92K90916NV400134C
&BA STATUS=cancel
```

2

#### Response

RESULT=0 &RESPMSG=Approved &PPREF=68W3371331353001F &CORRELATIONID=6d348905b0d59 &BAID=B-92K90916NV400134C

# **Using Reference Transactions**

This section provides examples of reference transactions that bill PayPal accounts. The examples illustrate two parameter options. In the reference transaction request, you can pass either of the following name-value pair parameters returned in either the response to Create Customer Billing Agreement (ACTION=X) or the response to Do Express Checkout Payment (ACTION=D):

- PNREF passed as value of ORIGID
- BAID

The examples below are based on Do Express Checkout Payment (ACTION=D) and illustrate passing the ORIGID and the BAID. The reference transaction request does not pass the Express Checkout TOKEN or PAYERID as described in "Express Checkout Processing Flow" on page 9.

#### **Reference Transaction Request Passing the BAID**

#### Request

PARTNER=partner &VENDOR=vendor &PWD=password &USER=user &TRXTYPE=A &ACTION=D &TENDER=P &AMT=1&BAID=B-12345678901234567

#### Response

RESULT=0 &PNREF=E24P0A03B014 &RESPMSG=Approved &PPREF=4400000000180905 &CORRELATIONID=dr093d08c9f01 &FEEAMT=0.33 **&BAID=B-12345678901234567** &PAYMENTTYPE=instant &PENDINGREASON=authorization

# **Reference Transaction Request Passing the PNREF Value as ORIGID**

#### Request

In this example, the BAID is not required because the ORIGID is being passed:

PARTNER=partner &VENDOR=vendor &PWD=password &USER=user &TRXTYPE=A &ACTION=D &TENDER=P &AMT=1 &ORIGID=E24P0A03B013

#### Response

RESULT=0 &PNREF=E24P0A03B015 &RESPMSG=Approved &PPREF=4400000000180907 &CORRELATIONID=dr093d08c9f01 &**BAID=B-12345678901234567** &PAYMENTTYPE=instant &PENDINGREASON=authorization

31

2

# Express Checkout Transaction Types

The Payflow gateway supports transaction types (TRXTYPE) for obtaining payment during the Express Checkout flow as well as for managing the capture of payments after the Express Checkout flow.

- Honor Period and Authorization Period
- Payment Transaction Types
- Sale
- Authorization
- Order
- Do Reauthorization
- Do Authorization
- Delayed Capture
- Void
- Credit

# **Honor Period and Authorization Period**

Your business may not be able to provide immediate fulfillment of a product or service. An item, for example, may not be immediately available to ship because it is temporarily out of stock. Under these circumstances, you can have the buyer approve of placing a 29-day hold or *authorization period* on their balance for the amount of the authorization to ensure funds are available for capture.

After a successful authorization, PayPal honors the authorized funds for a three-day *honor period*. You can extend the honor period once with a Do Reauthorization or multiple times with a Do Authorization.

# **Payment Transaction Types**

During the Express Checkout flow, the following transaction types are supported:

- Sale (TRXTYPE=S)
- Authorization (TRXTYPE=A)
- Order (TRXTYPE=O)

After the Express Checkout flow, you can manage the capture of payment using the following transaction types:

- Do Reauthorization (TRXTYPE=A)
- **Do Authorization** (TRXTYPE=A)
- Delayed Capture (TRXTYPE=D)
- Void (TRXTYPE=V)
- Credit (TRXTYPE=C)

## Sale

A Sale transaction charges the specified amount against the account, and marks the transaction for immediate fund transfer.

Use a Sale transaction when you can fulfill an order immediately and you know the final amount of the payment at the time you send the Do Express Checkout Payment Details request. A Sale is appropriate, for example, if you have the items in stock for immediate shipment.

To set up a Sale, set these parameters in the Set Express Checkout, Get Express Checkout Details, and Do Express Checkout Payment requests:

- Set Express Checkout request: TRXTYPE=S, ACTION=S
- Get Express Checkout Details request (optional): TRXTYPE=S, ACTION=G
- Do Express Checkout Payment request: TRXTYPE=S, ACTION=D

After you send the Do Express Checkout Payment request for a Sale transaction, which returns a RESULT value of 0 (success), the payment is complete and no further action is necessary. You cannot capture a further payment or void any part of the payment.

For a detailed example of a Sale transaction, see Express Checkout Sale Transaction Example.

# Authorization

An Authorization transaction represents an agreement to pay. It places the buyer's funds on hold for a three-day honor period is valid for 29 days. It does not transfer funds.

If your business does not provide immediate fulfillment of products or services, an Authorization enables you to capture funds with a Delayed Capture transaction when backordered merchandise, for example, does become available. You can capture up to the authorized amount specified in the original Authorization transaction.

If you are still not able to complete the Authorization and Delayed Capture within the 29-day period, you can perform a one-time extension of the Authorization using a Do Reauthorization. Merchants get around these limitations by choosing to perform an Order

transaction instead of an Authorization. Orders provide greater flexibility with fewer time constraints when handling products or services that not immediately available.

An Authorization uses the same parameters as a Sale transaction except that TRXTYPE is A. See Express Checkout Sale Transaction Example for details.

To set up an Authorization, set these parameters in the Set Express Checkout, Get Express Checkout Details, and Do Express Checkout Payment requests:

- Set Express Checkout request: TRXTYPE=A, ACTION=S
- Get Express Checkout Details request (optional): TRXTYPE=A, ACTION=G
- Do Express Checkout Payment request: TRXTYPE=A, ACTION=D

Note the value of PNREF in the Do Express Checkout Payment response, for example:

RESULT=0 &PNREF=**EFHP0CDBF5C7** &RESPMSG=Approved &TOKEN=EC-17C76533PL706494P &PAYERID=FHY4JXY7CV9PG &PPREF=2P599077L3553652G

To capture authorized funds, you use the PNREF to reference the original Authorization transaction. See Delayed Capture for details.

# Order

An Order transaction represents an agreement to pay one or more authorized amounts up to the specified total over a maximum of 29 days.

Orders provide you with greater flexibility in delivering merchandise than Authorizations. You should use an Order when a Sale or an Authorization with a single Do Reauthorization do not meet your needs. Situations in which Orders are appropriate include the handling of the following:

- Back orders, in which you send available merchandise immediately and the remaining merchandise, as it is available
- Split orders, in which you send merchandise in more than one shipment—perhaps to different addresses—and you want to collect a payment for each shipment
- Drop shipments, or shipments from other vendors, for which you accept the payment

To create multiple authorizations of the Order over the 29-day period, use the Do Authorization transaction. Each Do Authorization places the buyer's funds on hold for up to three days. If the three-day honor period or the valid authorization period expires, simply create another Do Authorization.

To set up an Order,

1. Set TRXTYPE=O in the Set Express Checkout, Get Express Checkout Details, and Do Express Checkout Payment requests in your Express Checkout flow.

- Set Express Checkout request: TRXTYPE=O, ACTION=S
- Get Express Checkout Details request (optional): TRXTYPE=O, ACTION=G
- Do Express Checkout Payment request: TRXTYPE=O, ACTION=D
- 2. Note the value of PNREF in the Do Express Checkout Payment response, for example:

```
RESULT=0
&PNREF=EFHP0CDBF5C7
&RESPMSG=Approved
&TOKEN=EC-17C76533PL706494P
&PAYERID=FHY4JXY7CV9PG
&PPREF=2P599077L3553652G
```

To capture an Order, you must first authorize it.

**1.** To authorize the Order, set ORIGID=PNREF (PNREF value returned in original Order response) and TRXTYPE=A in a Do Authorization transaction request, for example:

```
TRXTYPE=A
&TENDER=P
&PARTNER=partner
&USER=user
&VENDOR=vendor
&PWD=pwd
&ORIGID=EFHP0CDBF5C7
This is the Do Authorization response:
RESULT=0
&PNREF=EFHP0CDCG6C8
&RESPMSG=Approved
&PPREF=3Q600078M3553652G
```

**2.** To capture the Do Authorization, set ORIGID=PNREF (PNREF returned in the Do Authorization response) and TRXTYPE=D, for example:

```
"TRXTYPE=Dcg&TENDER=P&PARTNER=partner&USER=user&VENDOR=vendor&PWD=pwd&OR IGID=EFHP0CDBF6C8"
```

# **Do Reauthorization**

To reauthorize an Authorization for an additional three-day honor period, you can use a Do Reauthorization transaction. A Do Reauthorization can be used *at most once* during the 29-day authorization period.

To set up a Do Reauthorization, you must pass the following parameters in the request string:

- Set ORIGID=PNREF (PNREF returned in the original Authorization response)
- Set TRXTYPE=A
- Set DoReauthorization=1

This is an example Do Reauthorization request with required parameters:

#### TRXTYPE=A

&TENDER=P &PARTNER=partner &USER=user &VENDOR=vendor &PWD=pwd &ORIGID=EFHP0CDBF5C7 &DOREAUTHORIZATION=1

### **Do Authorization**

A Do Authorization transaction represents an agreement to pay and places the buyer's funds from the original Order transaction on hold for up to three days. It does not transfer funds.

**NOTE:** You can only use Do Authorization if the original transaction in the Express Checkout flow is an Order. You cannot use Do Reauthorization against a Do Authorization.

To set up a Do Authorization, you must pass the following parameters in the request string:

• Set ORIGID=PNREF (PNREF value returned in the original Order transaction response only)

**NOTE:** Do not pass the PPREF returned from the original Order transaction in place of the PNREF.

• Set TRXTYPE=A

In this example, the PNREF returned in the original Order response is EFHP0CDBF7D9. This is the Do Authorization request string:

#### **TRXTYPE=A** &TENDER=P &PARTNER=partner &USER=user

&VENDOR=vendor &PWD=pwd &ORIGID=EFHP0CDBF7D9

### **Delayed Capture**

A Delayed Capture transaction captures authorized funds and transfers them to PayPal. Once a capture is approved, you will see the funds in your PayPal account.

You can capture up to the amount specified in the original Authorization.

### **Complete Capture**

To set up a capture of the total amount in the original Authorization, you must pass the following parameters in the Delayed Capture request string:

- Set ORIGID=PNREF (PNREF value returned in the original Authorization, Do Authorization, or Do Reauthorization transaction response)
- Set TRXTYPE=D

This is an example Delayed Capture request with required parameters.

```
TRXTYPE=D
&TENDER=P
&PARTNER=partner
&USER=user
&VENDOR=vendor
&PWD=pwd
&ORIGID=EFHP0CDBF5C7
```

### Partial Capture

To set up a partial capture of authorized funds, pass the following parameters in the Delayed Capture request string:

- Set ORIGID=PNREF (PNREF value returned in the original Authorization, Do Authorization, or Do Reauthorization transaction response)
- Set TRXTYPE=D
- Set the value for AMT
- Set CAPTURECOMPLETE=N to perform a partial capture; set CAPTURECOMPLETE=Y to void any remaining amount of the original authorized transaction

This example is based on an initial Authorization for \$100. You charge \$66 for the first partial shipment using a Delayed Capture transaction. You charge the \$34 for the final part of the shipment using a second Delayed Capture transaction.

1. Capture the authorized funds for a partial shipment of \$66.

```
TRXTYPE=D
&TENDER=C
&PWD=SuperUserPassword
&PARTNER=PayPal
VENDOR=SuperMerchant
USER=SuperMerchant
&CAPTURECOMPLETE=N
&ORIGID=EFHP0D426A51
&AMT=66.00
```

2. Once you have shipped the remainder of the merchandise, capture the \$34 balance.

**TRXTYPE=D**&TENDER=C&PWD=SuperUserPassword&PARTNER=PayPal&VENDOR=SuperMerc hant&USER=SuperMerchant&CAPTURECOMPLETE=Y&ORIGID=EFHP0D426A51&AMT=34.00

### Void

A Void transaction voids any of the following transaction types:

- Order
- Authorizations (Authorization, Do Authorization, or Do Reauthorization)

**NOTE:** You can use a Void transaction only on transactions that have not yet settled. To refund a buyer's money for a settled transaction, you must use a Credit transaction.

If you void an unsettled transaction, the full authorized amount of the original transaction becomes void and can no longer be captured.

**NOTE:** As part of its internal process, PayPal makes reasonable effort to process authorization reversals for void transactions for debit and credit cards. However, there is no guarantee authorization reversal requests will be honored.

To set up a Void transaction, you must pass the following parameters in the request string:

- Set ORIGID=PNREF (PNREF value returned in the response to the original Authorization or Order)
- Set TRXTYPE=V

This is an example Void transaction request with the required parameters set.

TRXTYPE=V &TENDER=P &PARTNER=partner &USER=user &VENDOR=vendor &PWD=pwd &ORIGID=EFHP0CDBF5C7

### Credit

A Credit transaction refunds the buyer for a settled transaction. Credit transactions are permitted only against existing Sale and Delayed Capture transactions.

To set up a Credit transaction request, you must pass the following parameters in the request string:

- Set ORIGID=PNREF (PNREF value returned in the response to the original Sale or Delayed Capture)
- Set TRXTYPE=C
- Set the value for AMT if the amount of the credit differs from the original Sale or Delayed Capture transaction

This is an example Credit request with the required parameters set:

#### TRXTYPE=C

&TENDER=P PARTNER=partner VENDOR=vendor &USER=user &PWD=password &ORIGID=EFHP0D426A62 &AMT=45.00

Say, for example, a buyer purchases merchandise from a particular merchant using the buyer's PayPal account. The merchant can send a Memo Post Sale (above transaction) to Paymentech so Paymentech can include that Sale information in the merchant's Paymentech account. The advantage to the merchant is that the merchant can view PayPal Sale activities in their Paymentech reports.

The merchant uses a Memo Post Credit to send the buyer's Credit transaction information to Paymentech so the merchant can see the buyer's Credit information in their Paymentech reports.



Transaction response parameters indicate the status of the transaction and return requested information.

- Response Parameters
- Address Verification Service Responses From PayPal
- Card Security Code Results
- PNREF Value
- **RESULT Values and RESPMSG Text**

### **Response Parameters**

When a transaction finishes, the server returns a response made up of name-value pairs. For example, this is a response to a Sale transaction request:

```
RESULT=0
&PNREF=EFHP0D426A53
&RESPMSG=APPROVED
&AUTHCODE=25TEST
&AVSADDR=Y
&AVSZIP=N
&CVV2MATCH=Y
&PPREF=68W3371331353001F
&CORRELATIONID=2dc60e253495e
```

Express Checkout transaction responses include the response parameters described below as well as parameters returned by the specific transaction type (TRXTYPE) and ACTION.

Parameter	Description
RESULT	The outcome of the attempted transaction. A result of 0 (zero) indicates the transaction was approved. Any other number indicates a decline or error.
	<b>NOTE:</b> The PayPal processor may also return a warning message in the RESPMSG string when RESULT=0. For more information on corrective actions, see the PayPal developer documentation on Developer Central.
	Limitations: Numeric.
PNREF	Payflow Transaction ID, a unique 12-character alphanumeric string that identifies the transaction.

TABLE 4.1 General response parameters

Parameter	Description
PPREF	Unique PayPal transaction ID of the payment.
	If the request ACTION was A (Authorization), you should store the value of PPREF if you need to research a specific transaction with PayPal.
	Limitations: 17-character string.
RESPMSG	The response message returned with the transaction result. Exact wording varies. Sometimes a colon appears after the initial RESPMSG followed by more detailed information.
	<b>NOTE:</b> The PayPal processor may also return a warning message in the RESPMSG string when RESULT=0. For more information on corrective actions, see the PayPal developer documentation on Developer Central.
	Limitations: Alphanumeric.
CORRELATIONID	Value used for tracking.
	Limitations: 13-character alphanumeric string.

TABLE 4.1 General response parameters

### Address Verification Service Responses From PayPal

The table below compares the detailed response returned by the PayPal processor for address verification to the normalized response value (Y, N, or X) returned in the AVSADDR and AVSZIP response parameters. If you want to obtain the PayPal processor value, set the VERBOSITY parameter to MEDIUM. With this setting, the processor value is returned in the PROCAVS response parameter.

PayPal Processor Address Verification Service Code	Meaning	AVSADDR	AVSZIP
А	Address	Y	Ν
В	International "A"	Y	Ν
С	International "N"	Ν	Ν
D	International "X"	Y	Y
Е	Not allowed for MOTO (Internet/Phone) transactions	Х	Х
F	UK-specific "X"	Y	Y
G	Global Unavailable	Х	Х
Ι	International Unavailable	Х	Х

TABLE 4.2 Address Verification Service response value mapping

PayPal Processor Address Verification Service Code	Maaning		
	Meaning	AVSADDR	AVSZIP
N	No	Ν	Ν
Р	Postal (International "Z")	Ν	Y
R	Retry	Х	Х
S	Service not Supported	Х	Х
U	Unavailable	Х	Х
W	Whole Zip	Ν	Y
Х	Exact Match	Y	Y
Y	Yes	Y	Y
Z	Zip	Ν	Y
All other		Х	Х

 TABLE 4.2 Address Verification Service response value mapping

### **Card Security Code Results**

The CVV2MATCH parameter returns Y, N, or X.

The CVV2MATCH parameter returns Y, N, X, or a processor-specific response.

#### **Normalized Results**

If you submit the transaction request parameter for card security code (that is, the CVV2 parameter), the cardholder's bank returns a normalized Yes/No response in the CVV2MATCH response parameter, as described in the table below.

TABLE 4.3 CVV2MATCH response values

CVV2MATCH Value	Description
Y	The submitted value matches the data on file for the card
Ν	The submitted value does not match the data on file for the card.
Х	The cardholder's bank does not support this service.

### **PayPal Card Security Code Results**

The table below shows the detailed results returned by the PayPal processor for card security codes. If you want to obtain the PayPal processor value, set the VERBOSITY parameter to MEDIUM. The processor value is returned in the PROCCVV2 response parameter.

PayPal Processor CVV2 Code	PayPal Processor Code Description	PROCVV2MATCH
М	Match	Y
Ν	No Match	Ν
Р	Not Processed	Х
S	Service Not Supported	Х
U	Unavailable	Х
X	No Response	Х
All other		Х

TABLE 4.4 Card security code response code mapping

### **PNREF** Value

The PNREF is a unique transaction identification number issued by PayPal that identifies the transaction for billing, reporting, and transaction data purposes. The PNREF value appears in the Transaction ID column in PayPal Manager reports.

- The PNREF value is used as the ORIGID value (original transaction ID) in Delayed Capture transactions (TRXTYPE=D), Credits (TRXTYPE=C), Inquiries (TRXTYPE=I), and Voids (TRXTYPE=V).
- The PNREF value is used as the ORIGID value (original transaction ID) value in reference transactions for Authorization (TRXTYPE=A) and Sale (TRXTYPE=S).

**NOTE:** The PNREF is also referred to as the Transaction ID in PayPal Manager.

### **PNREF Format**

The PNREF is a 12-character string of printable characters, for example:

- VADE0B248932
- ACRAF23DB3C4

**NOTE:** Printable characters also include symbols other than letters and numbers such as the question mark (?). A PNREF typically contains letters and numbers only.

The PNREF in a transaction response tells you that your transaction is connecting to PayPal.

### **RESULT Values and RESPMSG Text**

The RESULT parameter and value is the first name-value pair returned in the response string. The value of RESULT indicates the overall status of the transaction attempt:

- A value of 0 (zero) indicates that no errors occurred and the transaction was approved.
- A value less than zero indicates that a communication error occurred. In this case, no transaction is attempted.
- A value greater than zero indicates a decline or error (except in the case of RESULT 104. See the table below).

The response message (RESPMSG) provides a brief description for decline or error results.

### **RESULT Values for Transaction Declines or Errors**

For non-zero RESULT values, the response string includes a RESPMSG name-value pair. The exact wording of the RESPMSG (shown in **bold**) may vary. Sometimes a colon appears after the initial RESPMSG followed by more detailed information.

When interpreting RESULT values for the PayPal processor, note the following:

- When RESULT=0, warning information may be returned that is useful to the request application. See the PayPal API documentation on Developer Central for detailed information on corrective actions.
- When RESULT=104, you must log in to the PayPal website to determine if the transaction actually went through. If the transaction does not appear in the History section, you should retry it.

### **Source Responses**

RESULT	RESPMSG and Explanation		
0	Approved		
1	<ul> <li>User authentication failed. Error is caused by one or more of the following:</li> <li>Login information is incorrect. Verify that USER, VENDOR, PARTNER, and PASSWORD have been entered correctly. VENDOR is your merchant ID and USER is the same as VENDOR unless you created a Payflow user. All fields are case sensitive.</li> <li>Invalid Processor information entered. Contact merchant bank to verify.</li> <li>"Allowed IP Address" security feature implemented. The transaction is coming from an unknown IP address. See PayPal Manager online help for details on how to use Manager to update the allowed IP addresses.</li> <li>You are using a test (not active) account to submit a transaction to the live PayPal servers. Change the host address from the test server URL to the live server URL</li> </ul>		

TABLE 4.5 Payflow Transaction RESULT Values and RESPMSG Text

RESULT	RESPMSG and Explanation		
2	<b>Invalid tender type.</b> Your merchant bank account does not support the following credit card type that was submitted.		
3	<b>Invalid transaction type.</b> Transaction type is not appropriate for this transactio For example, you cannot credit an authorization-only transaction		
4	Invalid amount format. Use the format: "########" Do not include currency symbols or commas.		
5	<b>Invalid merchant information.</b> Processor does not recognize your merchant account information. Contact your bank account acquirer to resolve this problem.		
6	Invalid or unsupported currency code		
7	Field format error. Invalid information entered. See RESPMSG		
8	Not a transaction server		
9	Too many parameters or invalid stream		
10	Too many line items		
11	Client time-out waiting for response		
12	<b>Declined.</b> Check the credit card number, expiration date, and transaction information to make sure they were entered correctly. If this does not resolve the problem, have the customer call their card issuing bank to resolve.		
13	<b>Referral.</b> Transaction cannot be approved electronically but can be approved with a verbal authorization. Contact your merchant bank to obtain an authorization and submit a manual Voice Authorization transaction.		
19	<b>Original transaction ID not found.</b> The transaction ID you entered for this transaction is not valid. See RESPMSG		
20	Cannot find the customer reference number		
22	Invalid ABA number		
23	Invalid account number. Check credit card number and re-submit.		
24	Invalid expiration date. Check and re-submit.		
25	<ul> <li>Invalid Host Mapping. You are trying to process a tender type such as Discover Card, but you are not set up with your merchant bank to accept this card type.</li> <li>You are trying to process a tender type such as Discover Card, but you are not set up with your merchant bank to accept this card type.</li> <li>You are trying to process an Express Checkout transaction when your account is not set up to do so. Contact your account holder to have Express Checkout added to your account.</li> </ul>		

### TABLE 4.5 Payflow Transaction RESULT Values and RESPMSG Text

RESULT	RESPMSG and Explanation	
26	<b>Invalid vendor account.</b> Login information is incorrect. Verify that USER, VENDOR, PARTNER, and PASSWORD have been entered correctly. VENDOR is your merchant ID and USER is the same as VENDOR unless you created a Payflow user. All fields are case sensitive.	
27	Insufficient partner permissions	
28	Insufficient user permissions	
29	<b>Invalid XML document.</b> This could be caused by an unrecognized XML tag or a bad XML format that cannot be parsed by the system.	
30	Duplicate transaction	
31	Error in adding the recurring profile	
32	Error in modifying the recurring profile	
33	Error in canceling the recurring profile	
34	Error in forcing the recurring profile	
35	Error in reactivating the recurring profile	
36	OLTP Transaction failed	
37	Invalid recurring profile ID	
50	Insufficient funds available in account	
51	Exceeds per transaction limit	
99	General error. See RESPMSG.	
100	Transaction type not supported by host	
101	Time-out value too small	
102	Processor not available	
103	Error reading response from host	
104	Timeout waiting for processor response. Try your transaction again.	
105	<b>Credit error.</b> Make sure you have not already credited this transaction, or that this transaction ID is for a creditable transaction. (For example, you cannot credit an authorization.)	
106	Host not available	
107	Duplicate suppression time-out	

 TABLE 4.5 Payflow Transaction RESULT Values and RESPMSG Text

RESULT	RESPMSG and Explanation	
108	<b>Void error.</b> See RESPMSG. Make sure the transaction ID entered has not already been voided. If not, then look at the Transaction Detail screen for this transaction to see if it has settled. (The Batch field is set to a number greater than zero if the transaction has been settled). If the transaction has already settled, your only recourse is a reversal (credit a payment or submit a payment for a credit)	
109	Time-out waiting for host response	
110	Referenced auth (against order) Error	
111	<b>Capture error.</b> Either an attempt to capture a transaction that is not an authorization transaction type, or an attempt to capture an authorization transaction that has already been captured.	
112	<b>Failed AVS check.</b> Address and ZIP code do not match. An authorization may still exist on the cardholder's account.	
113	<b>Merchant sale total will exceed the sales cap with current transaction.</b> ACH transactions only.	
114	<b>Card Security Code (CSC) Mismatch.</b> An authorization may still exist on the cardholder's account.	
115	System busy, try again later	
116	VPS Internal error. Failed to lock terminal number	
117	<b>Failed merchant rule check.</b> One or more of the following three failures occurred: An attempt was made to submit a transaction that failed to meet the security settings specified on the PayPal Manager <i>Security Settings</i> page. If the transaction exceeded the Maximum Amount security setting, then no values are returned for AVS or CSC.	
	AVS validation failed. The AVS return value should appear in the RESPMSG.	
	CSC validation failed. The CSC return value should appear in the RESPMSG	
118	Invalid keywords found in string fields	
120	Attempt to reference a failed transaction	
121	Not enabled for feature	
122	<b>Merchant sale total will exceed the credit cap with current transaction.</b> ACH transactions only.	
125	Fraud Protection Services Filter — Declined by filters	

### TABLE 4.5 Payflow Transaction RESULT Values and RESPMSG Text

RESULT	RESPMSG and Explanation		
126	Fraud Protection Services Filter — Flagged for review by filters		
	<b>IMPORTANT:</b> RESULT value 126 indicates that a transaction triggered a fraud filter. This is not an error, but a notice that the transaction is in a review status. The transaction has been authorized but requires you to review and to manually accept the transaction before it will be allowed to settle.		
	RESULT value 126 is intended to give you an idea of the kind of transaction that is considered suspicious to enable you to evaluate whether you can benefit from using the Fraud Protection Services.		
	To eliminate RESULT 126, turn the filters off.		
	For more information, see the fraud documentation for your payments solution.		
127	Fraud Protection Services Filter — Not processed by filters		
128	Fraud Protection Services Filter — Declined by merchant after being flagged for review by filters		
132	Card has not been submitted for update		
133	Data mismatch in HTTP retry request		
150	Issuing bank timed out		
151	Issuing bank unavailable		
200	Reauth error		
201	Order error		
600	Cybercash Batch Error		
601	Cybercash Query Error		
1000	<b>Generic host error.</b> This is a generic message returned by your credit card processor. The RESPMSG will contain more information describing the error.		
1001	Buyer Authentication Service unavailable		
1002	<b>Buyer Authentication Service — Transaction timeout</b>		
1003	Buyer Authentication Service — Invalid client version		
1004	Buyer Authentication Service — Invalid timeout value		
1011	Buyer Authentication Service unavailable		
1012	Buyer Authentication Service unavailable		
1013	Buyer Authentication Service unavailable		
1014	Buyer Authentication Service — Merchant is not enrolled for Buyer Authentication Service (3-D Secure)		

 TABLE 4.5 Payflow Transaction RESULT Values and RESPMSG Text

RESULT	RESPMSG and Explanation
1016	<b>Buyer Authentication Service</b> — <b>3-D Secure error response received.</b> Instead of receiving a PARes response to a Validate Authentication transaction, an error response was received.
1017	<b>Buyer Authentication Service</b> — <b>3-D Secure error response is invalid.</b> An error response is received and the response is not well formed for a Validate Authentication transaction.
1021	Buyer Authentication Service — Invalid card type
1022	Buyer Authentication Service — Invalid or missing currency code
1023	Buyer Authentication Service — merchant status for 3D secure is invalid
1041	Buyer Authentication Service — Validate Authentication failed: missing or invalid PARES
1042	Buyer Authentication Service — Validate Authentication failed: PARES format is invalid
1043	Buyer Authentication Service — Validate Authentication failed: Cannot find successful Verify Enrollment
1044	Buyer Authentication Service — Validate Authentication failed: Signature validation failed for PARES
1045	Buyer Authentication Service — Validate Authentication failed: Mismatched or invalid amount in PARES
1046	Buyer Authentication Service — Validate Authentication failed: Mismatched or invalid acquirer in PARES
1047	Buyer Authentication Service — Validate Authentication failed: Mismatched or invalid Merchant ID in PARES
1048	Buyer Authentication Service — Validate Authentication failed: Mismatched or invalid card number in PARES
1049	Buyer Authentication Service — Validate Authentication failed: Mismatched or invalid currency code in PARES
1050	Buyer Authentication Service — Validate Authentication failed: Mismatched or invalid XID in PARES
1051	Buyer Authentication Service — Validate Authentication failed: Mismatched or invalid order date in PARES
1052	Buyer Authentication Service — Validate Authentication failed: This PARES was already validated for a previous Validate Authentication transaction

TABLE 4.5 Payflow Transaction RESULT Values and RESPMSG Text

# **Express Checkout Testing**

You can set up the testing of your integration using two methods.

- Testing Your Integration Using the Sandbox
- Testing Your Integration Using the PayPal Simulator

### **Testing Your Integration Using the Sandbox**

To set up the testing of your integration using the Sandbox:

- Create A Business Account
- Create a Payflow Test Account
- Link Your Payflow Account to the Sandbox

#### **Create A Business Account**

If you do not already have a Payflow account, follow the procedure below to create one. If your account is already set up, proceed to "Create a Payflow Test Account" on page 51

1. Follow the procedure described on the MTS website: https://ppmts.custhelp.com/app/answers/detail/a id/929/

### **Create a Payflow Test Account**

To create Payflow test account, follow the procedure described on the MTS website: <u>https://ppmts.custhelp.com/app/answers/detail/a\_id/929/</u>

#### Link Your Payflow Account to the Sandbox

To link your Payflow account to the Sandbox, follow the procedure described on the MTS website: <u>https://ppmts.custhelp.com/app/answers/detail/a\_id/929/</u>

Be sure to:

- Send all test transaction requests as POSTs to the Payflow host address: https://pilotpayflowpro.paypal.com
- Send Express Checkout redirects to: https://www.sandbox.paypal.com/cgibin/webscr?cmd=\_express-checkout&token=<ec-token>

**NOTE:** You must be logged into the Sandbox before redirecting.

You should also create a Buyer account in the Sandbox to make test Express Checkout purchases against your Seller account. Be sure to add a positive balance to the Buyer account at the time of creation.

### **Testing Your Integration Using the PayPal Simulator**

To test your integration using the simulator, direct all test transactions to the Payflow host address for testing: https://pilot-payflowpro.paypal.com

Transactions are processed through PayPal's simulated payment network, enabling you to test the configuration and operation of your application or storefront—with no money changing hands.

**NOTE:** You must activate your account and configure your application for live transactions in PayPal Manager before accepting real orders.

# Express Checkout Parameter Reference

This reference describes all parameters that can be used with the Express Checkout payment solution.

- "Connection Parameter Descriptions" on page 53
- "User Parameter Descriptions" on page 54
- "Express Checkout Parameter Descriptions" on page 55
- "Do Reauthorization Parameter Descriptions" on page 73
- "Do Authorization Parameter Descriptions" on page 72
- "Void Parameter Descriptions" on page 73
- "Credit Parameter Descriptions" on page 74
- "Delayed Capture Parameter Descriptions" on page 75
- "Billing Agreement Parameter Descriptions" on page 76
- "Reference Transaction Parameter Descriptions" on page 79

### **Connection Parameter Descriptions**

Pass the connection parameters in the format and syntax required by the Payflow gateway and programming language that you are using. See your integration documentation for details.

Parameter	Description
HOSTADDRESS	(Required) Payflow host name
HOSTPORT	(Required) Use port 443.
PARMLIST	( <i>Required</i> ) List of parameters that specify the payment information for the transaction. The quotation marks "" at the beginning and end are required. The following is an example:
	"TRXTYPE=S&TENDER=C&PARTNER=Partner&VENDOR=vendor&USER=user& PWD=password&ACCT=5555555555554444&EXPDATE=0308&AMT=123.00"
	The content of the PARMLIST varies by the type of transaction being processed. For example, a Void transaction requires a different set of parameters than a Sale.
PROXYADDRESS	( <i>Optional</i> ) Proxy server address. Use the PROXY parameters for servers behind a firewall. Your network administrator can provide the values.
PROXYPORT	(Optional) Proxy server port.

TABLE A.1 Connection request parameters

Parameter	Description
PROXYLOGON	(Optional) Proxy server logon ID.
PROXYPASSWORD	(Optional) Proxy server logon password.

### TABLE A.1 Connection request parameters

## **User Parameter Descriptions**

All Payflow transaction requests require the user parameters described below.

TABLE A.2 User	request	parameters
----------------	---------	------------

Parameter	Description
USER	( <i>Required</i> ) If you set up one or more additional users on the account, this value is the ID of the user authorized to process transactions. If, however, you have not set up additional users on the account, USER has the same value as VENDOR.
	Limitations: 64 alphanumeric, case-sensitive characters. Limitations: 64 alphanumeric, case-sensitive characters.
VENDOR	( <i>Required</i> ) Your merchant login ID that you created when you registered for the account.
	Limitations: 64 alphanumeric, case-sensitive characters.Limitations: 64 alphanumeric, case-sensitive characters.
PARTNER	( <i>Required</i> ) The ID provided to you by the authorized PayPal Reseller who registered you for the Payflow service.
	Limitations: 12 alphanumeric, case-sensitive characters.
PWD	( <i>Required</i> ) The password that you defined while registering for the account.
	Limitations: Six- to thirty-two alphanumeric, case-sensitive characters.

### **Express Checkout Parameter Descriptions**

### Set Express Checkout Request Parameter Descriptions

Parameter	Description
TRXTYPE	<ul> <li>(<i>Required</i>) How you want to obtain payment:</li> <li>A indicates that this payment is an Authorization subject to settlement with the Delayed Capture request</li> <li>O indicates that this payment is an Order subject to settlement with the Delayed Capture request</li> <li>S indicates that this is a final Sale for which you are requesting payment</li> </ul>
	<b>NOTE:</b> You cannot set this value to S in the Set Express Checkout request and then change this value to A on the final Do Express Checkout Payment request.
	Limitations: One alpha character.
TENDER	( <i>Required</i> ) The tender type (method of payment). It is always P. Limitations: One alpha character.
ACTION	( <i>Required</i> ) Is S to indicate this is a Set Express Checkout request. Limitations: One alpha character.
AMT	(Required) Amount (US Dollars) U.S. based currency.
	<b>NOTE:</b> You must set CURRENCY to one of the currency codes for any of the supported PayPal currencies.
	Set AMT=0.00 when passing the billing type value MerchantInitiatedBilling to use the TOKEN returned by the Set Express Checkout response as a parameter in a request to create a billing agreement.
	Limitations: Must not exceed \$10,000 USD in any currency. Nine numeric characers plus decimal (.) character. No currency symbol. Specify the exact amount to the cent using a decimal point—use 34.00, not 34. Do not include comma separators—use 1199.95 not 1,199.95. Nine numeric characters plus decimal.
CURRENCY	( <i>Required</i> ) One of the supported currency codes. See "Currency Codes" on page 85."
RETURNURL	( <i>Required</i> ) URL to which the buyer's browser is returned after choosing to pay. Limitations: Character string with no maximum length.

Parameter	Description
CANCELURL	( <i>Required</i> ) URL to which the buyer is returned if the buyer cancels the order.
	Limitations: Character string with no maximum length.
TOKEN	( <i>Optional</i> ) Include this parameter to modify an existing Sale or Authorization request. The value is returned in a previous Set Express Checkout response.
	Limitations: 20-character alphanumeric string.
L_BILLINGTYPEn	( <i>Optional</i> ) Describes the billing type for a PayPal account that will be billed with Recurring Payments. Set to RecurringPayments to use the TOKEN returned in the Set Express Checkout response to create a Recurring Payments profile.
	Either L_BILLINGTYPEn or BILLINGTYPE must be passed to create a Recurring Payments profile. If you pass L_BILLINGTYPEn and BILLINGTYPE, BILLINGTYPE will be ignored.
	Each L_BILLINGTYPE <i>n</i> must have a corresponding description string (L_BILLINGAGREEMENTDESCRIPTION <i>n</i> ).
	See <u>PayPal Payments Pro Payflow Edition - Recurring Payments</u> <u>Developer's Guide</u> for details on creating Recurring Payments profiles. Character length and limitations: A string. <i>n</i> is a value in the range 0-9.
L_BILLINGAGREEMEN TDESCRIPTIONn	( <i>Optional</i> ) Describes the billing type for a PayPal account that will be billed with Recurring Payments. See L_BILLINGTYPEn.
	Character length and limitations: A string. $n$ is a value in the range 0-9.
BILLINGTYPE	( <i>Optional</i> ) Describes the billing type for a PayPal account. The possible values are:
	• MerchantInitiatedBilling
	Use this value to obtain a BAID in the Set Express Checkout flow.
	<ul> <li>RecurringPayments         Use this value to use the TOKEN returned in the Set Express Checkout response to create a Recurring Payments profile. See <u>PayPal Payments</u> <u>Pro Payflow Edition - Recurring Payments Developer's Guide</u> for details on creating Recurring Payments profiles.     </li> </ul>
	Character length and limitations: A string. <i>n</i> is a value in the range 0-9.
BA_DESC	(Optional) Describes the billing agreement for a PayPal account.
	If BILLINGTYPE is RecurringPayments, BA_DESC is required.
	Limitations: 255-character string.
BA_CUSTOM	( <i>Optional</i> ) Custom annotation field for your exclusive use with billing agreements.
	Limitations: 255-character string

Parameter	Description
PAYMENTTYPE	<ul> <li>(Optional) Is one of the following values:</li> <li>instantonly - The payment is made with no delay.</li> <li>any - The payment may be made with no delay or the payment is pending.</li> <li>Limitations: 11 characters.</li> </ul>
L_NAMEn	( <i>Optional</i> ) Line-item name. Character length and limitations: 36 alphanumeric characters.
L_DESCn	( <i>Optional</i> ) Line-item description for each different item purchased such as hiking boots or cooking utensils.
	<b>NOTE:</b> You can view line item information in the Transaction Details report in your PayPal merchant account.
	Limitations: 35-character string.
L_COSTn	( <i>Required</i> if L_QTY <i>n</i> is supplied) Cost of the line item. The line-item unit price can be a positive or a negative value but not 0.
	<b>NOTE:</b> You must set CURRENCY to one of the three-character currency codes for any of the supported PayPal currencies. See CURRENCY in this table for details.
	Limitations: Nine numeric characers plus decimal (.) character. No currency symbol. Specify the exact amount to the cent using a decimal point—use 34.00, not 34. Do not include comma separators—use 1199.95 not 1,199.95.
	Nine numeric characters plus decimal.
L_TAXAMTn	<i>(Optional)</i> Line-item tax amount. Limitations: Nine numeric characers plus decimal (.) character. No currency symbol. Specify the exact amount to the cent using a decimal point—use 34.00, not 34. Do not include comma separators—use 1199.95 not 1,199.95.
L_QTYn	( <i>Required</i> if L_COST <i>n</i> is supplied) Line-item unit quantity. Limitations: 10-character integer.
ITEMAMT	( <i>Required</i> if L_COST <i>n</i> is specified) Sum of cost of all items in this order. Limitations: Nine numeric characers plus decimal (.) character. No currency symbol. Specify the exact amount to the cent using a decimal point—use 34.00, not 34. Do not include comma separators—use 1199.95 not 1,199.95.

Parameter	Description
TAXAMT	<ul> <li>(<i>Required</i> if L_TAXAMT<i>n</i> is specified) Sum of tax for all items in this order.</li> <li>Limitations: Nine numeric characers plus decimal (.) character. No currency symbol. Specify the exact amount to the cent using a decimal point—use 34.00, not 34. Do not include comma separators—use 1199.95 not 1,199.95.</li> </ul>
FREIGHTAMT	(Optional) Total shipping cost for this order.
	<b>NOTE:</b> You must set CURRENCY to one of the three-character currency codes for any of the supported PayPal currencies.
	Limitations: Nine numeric characers plus decimal (.) character. No currency symbol. Specify the exact amount to the cent using a decimal point—use 34.00, not 34. Do not include comma separators—use 1199.95 not 1,199.95.
HANDLINGAMT	(Optional) Total handling cost for this order.
	<b>NOTE:</b> You must set CURRENCY to one of the three-character currency codes for any of the supported PayPal currencies.
	Limitations: Nine numeric characers plus decimal (.) character. No currency symbol. Specify the exact amount to the cent using a decimal point—use 34.00, not 34. Do not include comma separators—use 1199.95 not 1,199.95.
DISCOUNT	( <i>Optional</i> ) Shipping discount for this order. Specify the discount as a positive amount.
	Limitations: Nine numeric characers plus decimal (.) character. No currency symbol. Specify the exact amount to the cent using a decimal point—use 34.00, not 34. Do not include comma separators—use 1199.95 not 1,199.95.
INSURANCEAMT	( <i>Optional</i> ) Total shipping insurance cost for this order. Limitations: Nine numeric characers plus decimal (.) character. No currency symbol. Specify the exact amount to the cent using a decimal point—use 34.00, not 34. Do not include comma separators—use 1199.95 not 1,199.95.
ALLOWNOTE	( <i>Optional</i> ) Is 1 or 0 (default). If 1, the buyer may enter a note in the Express Checkout flow to be returned by the responses to Get Express Checkout Details and Do Express Checkout Payment. Limitations: Numeric.

Parameter	Description
MAXAMT	( <i>Optional</i> ) The expected maximum total amount of the complete order, including shipping and tax charges. Limitations: Nine numeric characers plus decimal (.) character. No currency symbol. Specify the exact amount to the cent using a decimal point—use 34.00, not 34. Do not include comma separators—use 1199.95 not 1,199.95.
ORDERDESC	( <i>Optional</i> ) Description of items the buyer is purchasing. Limitations: 127-character alphanumeric string.
CUSTOM	( <i>Optional</i> ) Free-form field for your own use such as a tracking number of other value you want PayPal to return in the Get Express Checkout Details response. Limitations: 256-character alphanumeric string.
INVNUM	( <i>Optional</i> ) Merchant invoice number. If you do not provide an invoice number, the transaction ID (PNREF) will be submitted. Limitations: Nine-character alphanumeric string.
PHONENUM	Account holder's telephone number. Limitations: 20-character string. The field mask is: xxx-xxx (US numbers) +xxxxxxxxxx (international numbers)
REQBILLINGADDRESS	( <i>Optional</i> ) Is 1 or 0. The value 1 indicates that you require that the buyer's billing address on file with PayPal be returned. Setting this element will return BILLTONAME, STREET, STREET2, CITY, STATE, ZIP, and COUNTRYCODE. Limitations: One character.
REQCONFIRMSHIPPIN G	<i>(Optional)</i> Is 1 or 0. The value 1 indicates that you require that the buyer's shipping address on file with PayPal be a confirmed address. Setting this element overrides the setting you have specified in your Merchant Account Profile Limitations: One character.
NOSHIPPING	( <i>Optional</i> ) Is 1 or 0. The value 1 indicates that on the PayPal pages, no shipping address fields should be displayed whatsoever. Limitations: Four-character string.
ADDROVERRIDE	( <i>Optional</i> ) Is 1 or 0. The value 1 indicates that the PayPal pages should display the shipping address set by you in the shipping address (SHIPTO* parameters) passed to this Set Express Checkout request, not the shipping address on file with PayPal for this buyer. Limitations: Four-character string.

Parameter	Description
LOCALECODE	( <i>Optional</i> ) Locale of pages displayed by PayPal during Express Checkout
	Limitations: Two-character string.
	AT
	AU
	BE
	СА
	СН
	CN
	DE
	ES
	FR
	GB
	IT
	JP
	NL
	PL
	US
PAGESTYLE	( <i>Optional</i> ) Sets the Custom Payment Page Style for payment pages associated with this button/link. PageStyle corresponds to the HTML variable page_style for customizing payment pages
	The value is the same as the Page Style Name you chose when adding or editing the page style from the Profile subtab of the My Account tab of your PayPal account.
	Limitations: 30-character alpha string.
HDRIMG	( <i>Optional</i> ) A URL for the image you want to appear at the top left of the payment page. The image has a maximum size of 750 pixels wide by 90 pixels high. PayPal recommends that you provide an image that is stored on a secure (https) server.
	Limitations: 127-character string.
HDRBORDERCOLOR	( <i>Optional</i> ) Sets the border color around the header of the payment page. The border is a two-pixel perimeter around the header space, which is 750 pixels wide by 90 pixels high. Limitations: Six-character HTML hexadecimal color code in ASCII.
	Limitations. Six-character minist nexadecinial color code in ASCII.
HDRBACKCOLOR	( <i>Optional</i> ) Sets the background color for the header of the payment page. Limitations: Six-character HTML hexadecimal color code in ASCII.
PAYFLOWCOLOR	(Optional) Sets the background color for the payment page.
	Limitations: Six-character HTML hexadecimal color code in ASCII.

Parameter	Description
EMAIL	( <i>Optional</i> ) Email address of the buyer as entered during checkout. PayPal uses this to fill out the PayPal membership sign-up portion of the PayPal login page.
	Limitations: 127-character alphanumeric string.
SHIPTONAME	(Optional) Ship-to name.
	Limitations: 32-character string.
SHIPTOSTREET	(Optional) Ship-to street address.
	Limitations: 30-character string.
SHIPTOSTREET2	( <i>Optional</i> ) Extended Ship-to street address. Example: Bldg. 6, Mail Stop 3.
	Limitations: 30-character string.
SHIPTOCITY	(Optional) Ship-to city.
	Limitations: 40-character string.
SHIPTOSTATE	(Optional) Ship-to state.
	Limitations: 40-character string.
SHIPTOZIP	(Optional) Ship-to postal code.
	Limitations: 16-character string.
SHIPTOCOUNTRY	(Optional) Ship-to country.
	Limitations: Two-character country code.

#### TABLE A.3 Set Express Checkout request parameters

### Set Express Checkout Response Parameter Descriptions

Parameter	Description
TOKEN	A time-stamped token by which you identify to PayPal that you are processing this payment with Express Checkout. The token expires after three hours.
	If you set TOKEN in the Set Express Checkout request, the value of TOKEN in the response is identical to the value in the request.
	Limitations: 20-character string.
RESULT	Response value for the request.
RESPMSG	Response message in case if any error occurs.

#### TABLE A.4 Set Express Checkout response parameters

### **Get Express Checkout Details Request Parameter Descriptions**

Parameter	Description
TRXTYPE	<ul> <li>(<i>Required</i>) How you want to obtain payment:</li> <li>A indicates that this payment is an Authorization subject to settlement with the Delayed Capture request</li> <li>O indicates that this payment is an Order subject to settlement with the Delayed Capture request</li> <li>S indicates that this is a final Sale for which you are requesting payment</li> </ul>
	NOTE: You cannot set this value to S in the Set Express Checkout request and then change this value to A on the final Do Express Checkout Payment request. Limitations: One alpha character.
TENDER	( <i>Required</i> ) The tender type (method of payment). It is always P. Limitations: One alpha character.
ACTION	( <i>Required</i> ) Is G to indicate this is a Get Express Checkout Details request. Limitations: One alpha character.
TOKEN	( <i>Required</i> ) A time-stamped token, the value of which was returned in the Set Express Checkout response. Limitations: 20-character alphanumeric string.

#### TABLE A.5 Get Express Checkout Details request parameters

### **Get Express Checkout Details Response Parameter Descriptions**

Parameter	Description
TOKEN	The time-stamped token value that was returned in the Set Express Checkout response.
	Limitations: 20-character alphanumeric string.
EMAIL	Email address of the buyer as entered during checkout.
	Limitations: 127-character alphanumeric string.
PAYERID	Unique PayPal buyer account identification number. Limitations: 13-character string.

Parameter	Description
PAYERSTATUS	<ul> <li>Status of buyer. Values are:</li> <li>verified</li> <li>unverified</li> <li>Limitations: 10-character string.</li> </ul>
DISCOUNT	<ul> <li>Shipping discount for this order. Specify the discount as a positive amount.</li> <li>Limitations: Nine numeric characers plus decimal (.) character. No currency symbol. Specify the exact amount to the cent using a decimal point—use 34.00, not 34. Do not include comma separators—use 1199.95 not 1,199.95.</li> </ul>
INSURANCEAMT	Total shipping insurance cost for this order. Limitations: Nine numeric characers plus decimal (.) character. No currency symbol. Specify the exact amount to the cent using a decimal point—use 34.00, not 34. Do not include comma separators—use 1199.95 not 1,199.95.
NOTE	Is 0 (default) or 1. If ALLOWNOTE is set to 1 in the Set Express Checkout request, NOTE will contain the text entered by the buyer in the Express Checkout flow. Limitations: 255-character string.
ADJUSTMENTAMT	A discount or gift certificate offered by PayPal to the buyer. This amount will be represented by a negative amount. If the buyer has a negative PayPal account balance, PayPal adds the negative balance to the transaction amount, which is represented as a positive value. The negative amount is returned for Payflow merchants.
	<b>NOTE:</b> To test this value as a negative amount agaist the simulator, send the amount as 1250 in the Set Express Checkout request and use the returned TOKEN in the Get Express Checkout Details request to see the ADJUSTMENTAMT response as a negative value.
	Limitations: Nine numeric characers plus decimal (.) character. No currency symbol. Specify the exact amount to the cent using a decimal point—use 34.00, not 34. Do not include comma separators—use 1199.95 not 1,199.95.
FIRSTNAME	Buyer's first name. Limitations: 25-character string.
LASTNAME	Buyer's last name. Limitations: 25-character string.

Parameter	Description
SHIPTONAME	Ship-to name.
	If you include a shipping address and provide a value for the
	AddressOverride (ADDROVERRIDE) parameter, PayPal returns this
	same address in the Get Express Checkout Details response.
	Limitations: 32-character string.
SHIPTOSTREET	Ship-to street address
	If you include a shipping address and provide a value for the
	AddressOverride (ADDROVERRIDE) parameter, PayPal returns this
	same address in the Get Express Checkout Details response.
	Limitations: 30-character string.
SHIPTOSTREET2	Extended Ship-to street address. Example: Bldg. 6, Mail Stop 3.
	Limitations: 30-character string.
SHIPTOCITY	Ship-to city.
01111 100111	Limitations: 40-character string.
	-
SHIPTOSTATE	Ship-to state.
	Limitations: 40-character string.
SHIPTOZIP	Ship-to postal code.
	Limitations: 16-character string.
SHIPTOCOUNTRY	Ship-to country.
	Limitations: Two-character country code.
SHIPTOBUSINESS	Buyer's business name.
	Limitations: 127-character string.
CUSTOM	Free-form field for your own use as set by you in the Set Express
0001011	Checkout request.
	Limitations: 256-character alphanumeric string.
INVNUM	Merchant invoice number. If you do not provide an invoice number, the
	transaction ID (PNREF) will be submitted.
	Limitations: Nine-character alphanumeric string.
PHONENUM	Account holder's telephone number.
	Limitations: 20-character string. The field mask is:
	xxx-xxx (US numbers)
	+xxxxxxxxx (international numbers)

Parameter	Description
BILLTONAME	Bill-to name.
	<b>NOTE:</b> The bill-to address details are returned returned only if REQBILLINGADDRESS is set to 1 in the call to Set Express Checkout.
	Limitations: 32 alphanumeric characters.
STREET	Bill-to street.
	<b>NOTE:</b> The bill-to address details are returned only if REQBILLINGADDRESS is set to 1 in the call to Set Express Checkout.
	Limitations: 100 alphanumeric characters.
STREET2	Second bill-to street address.
	<b>NOTE:</b> The bill-to address details are returned only if REQBILLINGADDRESS is set to 1 in the call to Set Express Checkout.
	Limitations: 100 alphanumeric characters.
CITY	Bill-to city address.
	<b>NOTE:</b> The bill-to address details are returned only if REQBILLINGADDRESS is set to 1 in the call to Set Express Checkout.
	Limitations: 45 alphanumeric characters.
STATE	Bill-to state address.
	<b>NOTE:</b> The bill-to address details are returned only if REQBILLINGADDRESS is set to 1 in the call to Set Express Checkout.
	Limitations: 45 alphanumeric characters.
ZIP	U.S. zip code or other country-specific postal code.
	<b>NOTE:</b> The bill-to address details are returned only if REQBILLINGADDRESS is set to 1 in the call to Set Express Checkout.
	Limitations: 10 alphanumeric characters.
COUNTRYCODE	Bill-to country code.
	<b>NOTE:</b> The bill-to address details are returned only if REQBILLINGADDRESS is set to 1 in the call to Set Express Checkout.
	Limitations: Four alphanumeric characters.

Parameter	Description
ADDRESSSTATUS	<ul> <li>Status of the bill-to address on file with PayPal. The values are:</li> <li>Y = confirmed</li> <li>N = unconfirmed</li> </ul>
	The bill-to address details are returned only if REQBILLINGADDRESS is set to 1 in the call to Set Express Checkout.
	Limitations: One alpha character.
RESULT	Response value for the request.
RESPMSG	Response message in case if any error occurs.

#### TABLE A.6 Get Express Checkout Details response parameters

### **Do Express Checkout Payment Request Parameter Descriptions**

Parameter	Description
TRXTYPE	<ul> <li>(<i>Required</i>) How you want to obtain payment:</li> <li>A indicates that this payment is an Authorization subject to settlement with the Delayed Capture request</li> <li>O indicates that this payment is an Order subject to settlement with the Delayed Capture request</li> <li>S indicates that this is a final Sale for which you are requesting payment</li> </ul>
	<b>NOTE:</b> You cannot set this value to S in the Set Express Checkout request and then change this value to A on the final Do Express Checkout Payment request.
	Limitations: One alpha character.
TENDER	( <i>Required</i> ) The tender type (method of payment). It is always P. Limitations: One alpha character.
TOKEN	( <i>Required</i> ) The timestamped token that was returned in the Set Express Checkout response.
	Limitations: 20-character string.
ACTION	( <i>Required</i> ) Is D to indicate this is a Set Express Checkout request.
	Limitations: One alpha character.
PAYERID	( <i>Required</i> ) Unique PayPal buyer account identification number, as returned by Get Express Checkout Details response. This value is returned in the URL when the buyer is redirected to your website. Limitations: 13-character string.

TABLE A.7 Do Express Checkout Payment request parameters	;

Parameter	Description
AMT	( <i>Required</i> ) Amount. Limitations: Nine numeric characers plus decimal (.) character. No currency symbol. Specify the exact amount to the cent using a decimal point—use 34.00, not 34. Do not include comma separators—use 1199.95 not 1,199.95.
ORDERURL	( <i>Optional</i> ) Your URL for displaying information about this transaction, such as receipt, shipment tracking, or order details.
	Limitations: 127-character alphanumeric string.
ORDERDESC	( <i>Optional</i> ) Description of items the buyer is purchasing. Limitations: 127-character alphanumeric string.
CUSTOM	( <i>Optional</i> ) Free-form field for your own use. Limitations: 256-character alphanumeric string.
INVNUM	( <i>Optional</i> ) Merchant invoice number. The merchant invoice number is used for authorizations and settlements and, depending on your merchant bank, will appear on your buyer's credit card statement and your bank reconciliation report. If you do not provide an invoice number, the transaction ID (PNREF) will be submitted.
	Limitations: Nine alphanumeric characters.
BUTTONSOURCE	( <i>Optional</i> ) Identification code for use by third-party applications to identify transactions.
	Limitations: 32 alphanumeric characters.
NOTIFYURL	( <i>Optional</i> ) Your URL for receiving Instant Payment Notification (IPN) about this transaction.
	<b>NOTE:</b> If you do not specify NotifyURL in the request, the notification URL from your Merchant Profile is used, if one exists.
	Limitations: 2048 alphanumeric characters.
L_NAMEn	(Optional) Line-item name.
	Character length and limitations: 36 alphanumeric characters.
L_DESCn	( <i>Optional</i> ) Line-item description for each different item purchased such as hiking boots or cooking utensils.
	<b>NOTE:</b> You can view line item information in the Transaction Details report in your PayPal merchant account.
	Limitations: 35-character string.

TABLE A.7 Do Express Checkout Payment request parameters

Parameter	Description
L_COSTn	( <i>Required</i> if $L_QTYn$ is supplied) Cost of the line item. The line-item unit price can be a positive or a negative value but not 0.
	<b>NOTE:</b> You must set CURRENCY to one of the three-character currency codes for any of the supported PayPal currencies. See CURRENCY in this table for details.
	Limitations: Nine numeric characers plus decimal (.) character. No currency symbol. Specify the exact amount to the cent using a decimal point—use 34.00, not 34. Do not include comma separators—use 1199.95 not 1,199.95.
	Nine numeric characters plus decimal.
L_TAXAMTn	<i>(Optional)</i> Line-item tax amount. Limitations: Nine numeric characers plus decimal (.) character. No currency symbol. Specify the exact amount to the cent using a decimal point—use 34.00, not 34. Do not include comma separators—use 1199.95 not 1,199.95.
L_QTYn	( <i>Required</i> if L_COST <i>n</i> is supplied) Line-item unit quantity. Limitations: 10-character integer.
ITEMAMT	( <i>Required</i> if L_COST <i>n</i> is specified) Sum of cost of all items in this order. Limitations: Nine numeric characers plus decimal (.) character. No currency symbol. Specify the exact amount to the cent using a decimal point—use 34.00, not 34. Do not include comma separators—use 1199.95 not 1,199.95.
TAXAMT	( <i>Required</i> if L_TAXAMT <i>n</i> is specified) Sum of tax for all items in this order.
	Limitations: Nine numeric characers plus decimal (.) character. No currency symbol. Specify the exact amount to the cent using a decimal point—use 34.00, not 34. Do not include comma separators—use 1199.95 not 1,199.95.
FREIGHTAMT	(Optional) Total shipping cost for this order.
	<b>NOTE:</b> You must set CURRENCY to one of the three-character currency codes for any of the supported PayPal currencies.
	Limitations: Nine numeric characers plus decimal (.) character. No currency symbol. Specify the exact amount to the cent using a decimal point—use 34.00, not 34. Do not include comma separators—use 1199.95 not 1,199.95.

### TABLE A.7 Do Express Checkout Payment request parameters

Parameter	Description
HANDLINGAMT	(Optional) Total handling cost for this order.
	<b>NOTE:</b> You must set CURRENCY to one of the three-character currency codes for any of the supported PayPal currencies.
	Limitations: Nine numeric characers plus decimal (.) character. No currency symbol. Specify the exact amount to the cent using a decimal point—use 34.00, not 34. Do not include comma separators—use 1199.95 not 1,199.95.
DISCOUNT	<ul> <li>(Optional) Shipping discount for this order. Specify the discount as a positive amount.</li> <li>Limitations: Nine numeric characers plus decimal (.) character. No currency symbol. Specify the exact amount to the cent using a decimal point—use 34.00, not 34. Do not include comma separators—use 1199.95 not 1,199.95.</li> </ul>
INSURANCEAMT	( <i>Optional</i> ) Total shipping insurance cost for this order. Limitations: Nine numeric characers plus decimal (.) character. No currency symbol. Specify the exact amount to the cent using a decimal point—use 34.00, not 34. Do not include comma separators—use 1199.95 not 1,199.95.
SHIPTONAME	( <i>Optional</i> ) Ship-to name. Limitations: 32-character string.
SHIPTOSTREET	( <i>Optional</i> ) Ship-to street address. If you include a shipping address and provide a value for the ADDROVERRIDE parameter, PayPal returns this same address in the Get Express Checkout Details response. Limitations: 30-character string.
SHIPTOSTREET2	( <i>Optional</i> ) Extended Ship-to street address. Example: Bldg. 6, Mail Stop 3. Limitations: 30-character string.
SHIPTOCITY	( <i>Optional</i> ) Ship-to city. If SHIPTOCITY is passed, you also must pass SHIPTOSTREET, SHIPTOSTATE, SHIPTOZIP, and SHIPTOCOUNTRY. Limitations: 40-character string.
SHIPTOSTATE	( <i>Optional</i> ) Ship-to state. If SHIPTOSTATE is passed, you also must pass SHIPTOSTREET, SHIPTOCITY, SHIPTOZIP, and SHIPTOCOUNTRY. Limitations: 40-character string.

### TABLE A.7 Do Express Checkout Payment request parameters

Parameter	Description
SHIPTOZIP	(Optional) Ship-to postal code.
	If SHIPTOZIP is passed, you also must pass SHIPTOSTREET, SHIPTOCITY, SHIPTOSTATE, and SHIPTOCOUNTRY.
	Limitations: 16-character string.
SHIPTOCOUNTRY	(Optional) Ship-to country.
	If SHIPTOCOUNTRY is passed, you also must pass SHIPTOSTREET
	SHIPTOCITY, SHIPTOSTATE, and SHIPTOZIP.
	Limitations: Two-character country code.
PHONENUM	(Optional) Account holder's telephone number.
	Limitations: 20-character string. The field mask is:
	xxx-xxx-xxxx (US numbers)
	+xxxxxxxxxx (international numbers)

#### TABLE A.7 Do Express Checkout Payment request parameters

### **Do Express Checkout Payment Response Parameter Descriptions**

Parameter	Description
TOKEN	The timestamped token that was returned in the Set Express Checkout response.
	Limitations: 20-character string.
PPREF	Unique PayPal transaction ID.
	If the request ACTION was A (Authorization), you should store the value of PPREF if you need to research a specific transaction with PayPal.
	Limitations: 17-character string.
BAID	The billing agreement ID is returned if BILLINGTYPE is passed in the Set
	Express Checkout request to set up a billing agreement.
	Limitations: 19-character string.
PAYMENTTYPE	Returns one of the following values:
	<ul> <li>instantonly - The payment is made with no delay.</li> </ul>
	<ul> <li>any - The payment may be made with no delay or the payment is pending (see PENDINGSTATUS).</li> </ul>
	Limitations: 11 characters.

#### TABLE A.8 Do Express Checkout Payment response parameters

Parameter	Description
TAXAMT	Sum of tax for all items in this order. Limitations: Nine numeric characers plus decimal (.) character. No currency symbol. Specify the exact amount to the cent using a decimal point—use 34.00, not 34. Do not include comma separators—use 1199.95 not 1,199.95.
FEEAMT	Processor charge for the transaction. Limitations: Nine numeric characers plus decimal (.) character. No currency symbol. Specify the exact amount to the cent using a decimal point—use 34.00, not 34. Do not include comma separators—use 1199.95 not 1,199.95.
NOTE	Is 0 (default) or 1. If ALLOWNOTE is set to 1 in the Set Express Checkout request, NOTE will contain the text entered by the buyer in the Express Checkout flow. Limitations: 255-character string.
PENDINGREASON	<ul> <li>The reason the payment is pending. Values are:</li> <li>none = No pending reason.</li> <li>address = The payment is pending because your buyer did not include a confirmed shipping address and your Payment Receiving Preferences is set such that you want to manually accept or deny each of these payments. To change your preference, go to the Preferences section of your Profile.</li> <li>echeck = The payment is pending because it was made by an eCheck that has not yet cleared.</li> <li>intl = The payment is pending because you hold a non-U.S. account and do not have a withdrawal mechanism. You must manually accept or deny this payment from your Account Overview.</li> <li>multi-currency = You do not have a balance in the currency sent, and you do not have your Payment Receiving Preferences set to automatically convert and accept this payment. You must manually accept or deny this payment.</li> <li>verify = The payment is pending because you are not yet verified. You must verify your account before you can accept this payment.</li> <li>completed = The payment has been completed, and the funds have been added successfully to your account balance.</li> <li>other = The payment is pending for a reason other than those listed above. For more information, contact PayPal Customer Service.</li> </ul>
RESULT	Response value for the request.
RESPMSG	Response message in case if any error occurs.

### TABLE A.8 Do Express Checkout Payment response parameters

## **Do Authorization Parameter Descriptions**

Parameter	Description
TRXTYPE	( <i>Required</i> ) The type of transaction to perform. For a Do Authorization, the value is A.
	Limitations: One alpha character.
TENDER	( <i>Required</i> ) The tender type (method of payment). It is always P. Limitations: One alpha character.
ORIGID	( <i>Required</i> ) Payflow transaction ID. To authorize an Order, set this parameter to the value of the PNREF returned in the Do Express Checkout Payment response when Do Express Checkout Payment request was submitted with TRXTYPE=O.
	Limitations: 12 case-sensitive alphanumeric characters.
AMT	( <i>Optional</i> ) Amount. If you do not pass a value for AMT, the amount of the original transaction is sent in the Do Authorization request.
	Limitations: Nine numeric characers plus decimal (.) character. No currency symbol. Specify the exact amount to the cent using a decimal point—use 34.00, not 34. Do not include comma separators—use 1199.95 not 1,199.95.

TABLE A.9 Do Authorization request parameters
---

### TABLE A. 10 Do Authorization response parameters

Parameter	Description
PPREF	Unique PayPal transaction ID. Limitations: 17-character string.
RESULT	Response value for the request.
RESPMSG	Response message in case if any error occurs.

## **Do Reauthorization Parameter Descriptions**

Parameter	Description
TRXTYPE	( <i>Required</i> ) How you want to obtain payment. Is A, which indicates that this payment is an Authorization or a Do Authorization subject to settlement with the Delayed Capture request.
	Limitations: One alpha character.
TENDER	( <i>Required</i> ) The tender type (method of payment). It is always P.
	Limitations: One alpha character.
ORIGID	( <i>Required</i> ) Payflow transaction ID, which is the value returned in the PNREF in the response to the original transaction when:
	TRXTYPE=A or TRXTYPE=O.
	Limitations: 12 case-sensitive alphanumeric characters.
DOREAUTHORIZATION	( <i>Required</i> ) Indicates whether this transaction is a Do Reauthorization. The value is 1.

TABLE A.11 Do Reauthorization request parameters

Parameter	Description
PPREF	Unique PayPal transaction ID. Limitations: 17-character string.
RESULT	Response value for the request.
RESPMSG	Response message in case if any error occurs.

## **Void Parameter Descriptions**

Parameter	Description
TRXTYPE	( <i>Required</i> ) Type of transaction to perform. The value is V. Limitations: One alpha character.
TENDER	( <i>Required</i> ) The tender type (method of payment). It is always P. Limitations: One alpha character.

TABLE A.13 Void request parameters

Parameter	Description
ORIGID	( <i>Required</i> ) Payflow transaction ID. Set this parameter to the value of the PNREF returned in the original transaction response when Do Express Checkout Payment request was submitted with TRXTYPE=O. Limitations: 12 case-sensitive alphanumeric characters.
NOTE	(Optional) An informal note about this settlement that is displayed to the buyer in email and in the buyer's transaction history Limitations: 255-character string.

#### TABLE A.13 Void request parameters

#### TABLE A.14 Void response parameters

Parameter	Description
PPREF	Unique PayPal transaction ID.
	Limitations: 17-character string.
RESULT	Response value for the request.
RESPMSG	Response message in case if any error occurs.

## **Credit Parameter Descriptions**

Parameter	Description
TRXTYPE	(Required) Type of transaction to perform. The value is C.
	Limitations: One alpha character.
TENDER	( <i>Required</i> ) The tender type (method of payment). It is always P.
	Limitations: One alpha character.
ORIGID	(Required) Payflow transaction ID. Set this parameter to the value of the
	PNREF returned in the original Authorization or Order Do Express Checkout Payment transaction response.
	Limitations: 12 case-sensitive alphanumeric characters.
AMT	( <i>Optional</i> ) <i>Required</i> if the amount to credit differs from the original Sale or Delayed Capture amount.
	Limitations:Nine numeric characers plus decimal (.) character. No currency symbol. Specify the exact amount to the cent using a decimal point—use 34.00, not 34. Do not include comma separators—use 1199.95 not 1,199.95.

#### TABLE A.15 Credit request parameters

Parameter	Description
MEMO	(Optional) Custom memo about the credit.
	Limitations: 255 alphanumeric characers.

#### TABLE A. 16 Credit response parameters

Parameter	Description
PPREF	Unique PayPal transaction ID. Limitations: 17-character string.
RESULT	Response value for the request.
RESPMSG	Response message in case if any error occurs.

## **Delayed Capture Parameter Descriptions**

Parameter	Description
TRXTYPE	( <i>Required</i> ) Type of transaction to perform. The value is D.
	Limitations: One alpha character.
TENDER	( <i>Required</i> ) The tender type (method of payment). It is always P.
	Limitations: One alpha character.
ORIGID	(Required) Payflow transaction ID. Set this parameter to the value of the
	PNREF returned in the original Authorization or Order Do Express
	Checkout Payment transaction response.
	Limitations: 12 case-sensitive alphanumeric characters.
AMT	(Optional) Required if the capture amount differs from the original
	Authorization amount.
	Limitations:Nine numeric characers plus decimal (.) character. No currency symbol. Specify the exact amount to the cent using a decimal point—use 34.00, not 34. Do not include comma separators—use 1199.95 not 1,199.95.
NOTE	(Optional) An informal note about this settlement that is displayed to the buyer in email and in the buyer's transaction history
	Limitations: 255-character string.

#### TABLE A.17 Delayed Capture request parameters

Parameter	Description
CAPTURECOMPLETE	<ul> <li>(Optional) Indicates if this Delayed Capture transaction is the last capture you intend to make. The values are:</li> <li>Y (default)</li> <li>N</li> </ul>
	If CAPTURECOMPLETE is Y, any remaining amount of the original reauthorized transaction is automatically voided. Limitations: 12-character alphanumeric string.

#### TABLE A.17 Delayed Capture request parameters

Parameter	Description
PPREF	Unique PayPal transaction ID.
	Limitations: 17-character string.
PAYMENTTYPE	Type of payment. Values are:
	• instantonly - The payment is made with no delay.
	<ul> <li>any - The payment may be made with no delay or the payment is pending.</li> </ul>
	Limitations: 11 characters.
RESULT	Response value for the request.
RESPMSG	Response message in case if any error occurs.

## Billing Agreement Parameter Descriptions

#### **Create Customer Billing Agreement Request Parameters**

Description
( <i>Required</i> ) Is X to indicate this is a Create Customer Billing Agreement without purchase request.
Limitations: One alpha character.
( <i>Required</i> ) A time-stamped token, the value of which was returned in the Set Customer Billing Agreement response.
Limitations: 20-character alphanumeric string.
(Required) Must be A.

Parameter	Description
TENDER	( <i>Required</i> ) The tender type (method of payment). It is always P. Limitations: One alpha character.

#### TABLE A.19 Create Customer Billing Agreement request parameters

#### **Create Customer Billing Agreement Response Parameters**

Parameter	Description
BAID	The billing agreement ID. Limitations: 19-character string.
TOKEN	A time-stamped token, the value of which was returned in the Set Customer Billing Agreement response. Limitations: 20-character alphanumeric string.
RESULT	Response value for the request.
RESPMSG	Response message in case if any error occurs.

#### TABLE A.20 Create Customer Billing Agreement response parameters

### **Update Customer Billing Agreement Request Parameters**

Parameter	Description
ACTION	( <i>Required</i> ) Is U to indicate this is an Update Billing Agreement request. Limitations: One alpha character.
TENDER	( <i>Required</i> ) The tender type (method of payment). It is always P. Limitations: One alpha character.
BAID	( <i>Required</i> ) The billing agreement ID. Limitations: 19-character string.
BA_CUSTOM	( <i>Optional</i> ) Custom annotation field for your exclusive use. Limitations: 255-character string.
BA_DESC	( <i>Optional</i> ) Description of goods or services associated with the billing agreement. Limitations: 255-character string.
BA_STATUS	( <i>Optional</i> ) The status of the billing agreement. The only value is cancel.

TABLE A.21 Update Customer Billing Agreement request parameters

#### **Update Customer Billing Agreement Response Parameters**

Parameter	Description
BAID	The billing agreement ID. Limitations: 19-character string.
BA_CUSTOM	Custom annotation field for your exclusive use. Limitations: 255-character string.
BA_DESC	Description of goods or services associated with the billing agreement. Limitations: 255-character string.
EMAIL	Email address of the buyer as entered during checkout. Limitations: 127-character alphanumeric string.
PAYERSTATUS	<ul> <li>Status of buyer. Values are:</li> <li>verified</li> <li>unverified</li> <li>Limitations: 10-character string.</li> </ul>
PHONENUM	Account holder's telephone number. Limitations: 20-character string. The field mask is: xxx-xxx (US numbers) +xxxxxxxxxx (international numbers)
FIRSTNAME	Buyer's first name. Limitations: 25-character string.
LASTNAME	Buyer's last name. Limitations: 25-character string.
SHIPTOBUSINESS	Buyer's business name. Limitations: 127-character string.
SHIPTOSTREET	( <i>Optional</i> ) Ship-to street address. If SHIPTOSTREET is passed, you also must pass SHIPTOCITY, SHIPTOSTATE, SHIPTOZIP, and SHIPTOCOUNTRY. Limitations: 30-character string.
SHIPTOSTREET2	( <i>Optional</i> ) Extended Ship-to street address. Example: Bldg. 6, Mail Stop 3. Limitations: 30-character string.
SHIPTOCITY	( <i>Optional</i> ) Ship-to city. If SHIPTOCITY is passed, you also must pass SHIPTOSTREET, SHIPTOSTATE, SHIPTOZIP, and SHIPTOCOUNTRY. Limitations: 40-character string.

TABLE A.22 Update Customer Billing Agreement response parameters

Parameter	Description
SHIPTOSTATE	(Optional) Ship-to state.
	If SHIPTOSTATE is passed, you also must pass SHIPTOSTREET,
	SHIPTOCITY, SHIPTOZIP, and SHIPTOCOUNTRY.
	Limitations: 40-character string.
SHIPTOZIP	(Optional) Ship-to postal code.
	If SHIPTOZIP is passed, you also must pass SHIPTOSTREET,
	SHIPTOCITY, SHIPTOSTATE, and SHIPTOCOUNTRY.
	Limitations: 16-character string.
SHIPTOCOUNTRY	(Optional) Ship-to country.
	If SHIPTOCOUNTRY is passed, you also must pass SHIPTOSTREET,
	SHIPTOCITY, SHIPTOSTATE, and SHIPTOZIP.
	Limitations: Two-character country code.
RESULT	Response value for the request.
RESPMSG	Response message in case if any error occurs.

#### TABLE A.22 Update Customer Billing Agreement response parameters

## **Reference Transaction Parameter Descriptions**

#### **Reference Transaction Request Parameters**

Parameter	Description
ACTION	(Required) Is the value D.
TRXTYPE	(Required) Is A (Authorization) or S (Sale).
BAID	( <i>Required, PayPal and Paymentech Salem processors</i> ) BAID returned from Create Customer Billing Agreement. If you pass BAID, do not pass ORIGID.
ORIGID	(Required, other Payflow processors) PNREF returned from Create Customer Billing. If you pass ORIGID, do not pass BAID.
CUSTIP	( <i>Optional</i> ) IP address of payer's browser as recorded in its HTTP request to your website.
	<b>NOTE:</b> PayPal records this IP address as a means to detect possible fraud.
	Limitations: 15-character string in dotted quad format: xxx.xxx.xxx.

TABLE A.23 Reference Transaction Request Parameters

A

Parameter	Description
PAYMENTTYPE	<ul> <li>(Optional) Is one of the following values:</li> <li>instantonly - The payment is made with no delay.</li> <li>any - The payment may be made with no delay or the payment is pending.</li> <li>Limitations: 11 characters.</li> </ul>
REQCONFIRMSHIPPING	<i>(Optional)</i> Is 1 or 0. The value 1 indicates that you require that the buyer's shipping address on file with PayPal be a confirmed address. Setting this element overrides the setting you have specified in your Merchant Account Profile. Limitations: One character.
CURRENCY	( <i>Required</i> ) One of the supported currency codes. See Appendix , "Currency Codes."
ORDERDESC	( <i>Optional</i> ) Description of items the buyer is purchasing Limitations: 127-character alphanumeric string.
CUSTOM	( <i>Optional</i> ) Free-form field for your own use such as a tracking number of other value you want PayPal to return in the Get Express Checkout Details response. Limitations: 256-character alphanumeric string.
INVNUM	( <i>Optional</i> ) Merchant invoice number. If you do not provide an invoice number, the transaction ID (PNREF) will be submitted. Limitations: Nine-character alphanumeric string.
BUTTONSOURCE	( <i>Optional</i> ) Identification code for use by third-party applications to identify transactions. Limitations: 32 alphanumeric characters.
NOTIFYURL	( <i>Optional</i> ) Your URL for receiving Instant Payment Notification (IPN) about this transaction.
	<ul><li>NOTE: If you do not specify NotifyURL in the request, the notification URL from your Merchant Profile is used, if one exists.</li><li>Limitations: 2048 alphanumeric characters.</li></ul>
L_NAMEn	( <i>Optional</i> ) Line-item name. Character length and limitations: 36 alphanumeric characters.
L_DESCn	( <i>Optional</i> ) Line-item description for each different item purchased such as hiking boots or cooking utensils. Limitations: 35-character string.

#### TABLE A.23 Reference Transaction Request Parameters

Parameter	Description
L_COSTn	<ul> <li>(Optional) Line-item unit price. The line-item unit price can be a positive or a negative value but not 0. You may provide a negative value to reflect a discount on an order, for example.</li> <li>Limitations: Nine numeric characers plus decimal (.) character. No currency symbol. Specify the exact amount to the cent using a decimal point—use 34.00, not 34. Do not include comma separators—use 1199.95 not 1,199.95.</li> </ul>
L_TAXAMT <i>n</i>	( <i>Optional</i> ) Line-item tax amount. Limitations: Specify the exact amount to the cent using a decimal point— use 34.00, not 34. Do not include comma separators—use 1199.95 not 1,199.95. No currency symbol. Limitations: Six-character currency.
L_QTYn	( <i>Optional</i> ) Line-item unit quantity. Limitations: 10-character integer.
АМТ	( <i>Required</i> ) Amount (US Dollars) U.S. based currency. AMT=ITEMAMT + TAXAMT + FREIGHTAMT + HANDLINGAMT + INSURANCEAMT - DISCOUNT
	<b>NOTE:</b> You must set CURRENCY to one of the three-character currency codes for any of the supported PayPal currencies. See CURRENCY in this table for details.
	Limitations: Must not exceed \$10,000 USD in any currency. Nine numeric characers plus decimal (.) character. No currency symbol. Specify the exact amount to the cent using a decimal point—use 34.00, not 34. Do not include comma separators—use 1199.95 not 1,199.95. Nine numeric characters plus decimal.
ITEMAMT	( <i>Required</i> if L_COST <i>n</i> is specified) Sum of cost of all items in this order. ITEMAMT = L_QTY0*LCOST0 + L_QTY1*LCOST1L_QTY <i>n</i> *L_COST <i>n</i> Limitations: Nine numeric characers plus decimal (.) character. No currency symbol. Specify the exact amount to the cent using a decimal point—use 34.00, not 34. Do not include comma separators—use 1199.95 not 1,199.95.

#### TABLE A.23 Reference Transaction Request Parameters

Parameter	Description
TAXAMT	( <i>Required</i> if L_TAXAMT <i>n</i> is specified) Sum of tax for all items in this order. TAXAMT=L QTY0*L TAXAMT0 + L QTY1*L TAXAMT1 +L QTY <i>n</i>
	*L_TAXAMI <i>n</i>
	<b>NOTE:</b> You must set CURRENCY to one of the three-character currency codes for any of the supported PayPal currencies. See CURRENCY in this table for details.
	Limitations: Nine numeric characers plus decimal (.) character. No currency symbol. Specify the exact amount to the cent using a decimal point—use 34.00, not 34. Do not include comma separators—use 1199.95 not 1,199.95.
	Nine numeric characters plus decimal.
FREIGHTAMT	(Optional) Total shipping cost for this order.
	<b>NOTE:</b> You must set CURRENCY to one of the three-character currency codes for any of the supported PayPal currencies. See CURRENCY in this table for details.
	Limitations: Nine numeric characers plus decimal (.) character. No currency symbol. Specify the exact amount to the cent using a decimal point—use 34.00, not 34. Do not include comma separators—use 1199.95 not 1,199.95.
HANDLINGAMT	(Optional) Total handling cost for this order.
	<b>NOTE:</b> You must set CURRENCY to one of the three-character currency codes for any of the supported PayPal currencies. See CURRENCY in this table for details.
	Limitations: Nine numeric characers plus decimal (.) character. No currency symbol. Specify the exact amount to the cent using a decimal point—use 34.00, not 34. Do not include comma separators—use 1199.95 not 1,199.95.
DISCOUNT	( <i>Optional</i> ) Shipping discount for this order. Specify the discount as a positive amount.
	Limitations: Nine numeric characers plus decimal (.) character. No currency symbol. Specify the exact amount to the cent using a decimal point—use 34.00, not 34. Do not include comma separators—use 1199.95 not 1,199.95.
SHIPTONAME	( <i>Optional</i> ) Ship-to name. Limitations: 32-character string.
SHIPTOSTREET	(Optional) Ship-to street address.
	Limitations: 30-character string.

#### TABLE A.23 Reference Transaction Request Parameters

A

Parameter	Description
SHIPTOSTREET2	( <i>Optional</i> ) Extended Ship-to street address. Example: Bldg. 6, Mail Stop 3. Limitations: 30-character string.
SHIPTOCITY	( <i>Optional</i> ) Ship-to city. Limitations: 40-character string.
SHIPTOSTATE	( <i>Optional</i> ) Ship-to state. Limitations: 40-character string.
SHIPTOZIP	( <i>Optional</i> ) Ship-to postal code. Limitations: 16-character string.
COUNTRYCODE	<ul> <li>(Optional) Bill-to country code.</li> <li><b>NOTE:</b> The bill-to address details are returned only if REQBILLINGADDRESS is set to 1 in the call to Set Express Checkout.</li> <li>Limitations: Four alphanumeric characters.</li> </ul>

#### TABLE A.23 Reference Transaction Request Parameters

#### **Reference Transaction Response Parameters**

Parameter	Description
BAID	BAID returned from Create Customer Billing Agreement. Limitations: 19-character string.
PAYMENTTYPE	<ul> <li>Returns one of the following values:</li> <li>instantonly - The payment is made with no delay.</li> <li>any - The payment may be made with no delay or the payment is pending.</li> <li>Limitations: 11 characters.</li> </ul>

TABLE A.24 Reference Transaction Response Parameters

# **Currency Codes**

The following currencies are supported for use in transactions.

Code	Currency
AUD	Australian Dollar
BRL	Brazilian Real
	<b>NOTE:</b> Supported as a payment currency and a currency balance for in-country PayPal accounts only.
CAD	Canadian Dollar
CZK	Czech Koruna
DKK	Danish Krone
EUR	Euro
HKD	Hong Kong Dollar
HUF	Hungarian Forint
ILS	Israeli New Sheqel
JPY	Japanese Yen
MYR	Malaysian Ringgit
	<b>NOTE:</b> Supported as a payment currency and a currency balance for in-country PayPal accounts only.
MXN	Mexican Peso
NOK	Norwegian Krone
NZD	New Zealand Dollar
РНР	Phillippine Peso
PLN	Polish Zloty
GBP	Pound Sterling
SGD	Singapore Dollar
SEK	Swedish Krona
CHF	Swiss Franc
TWD	Taiwan New Dollar

#### TABLE B.1 Currencies and Currency Codes

B

Β

Code	Currency	
THB	Thai Baht	
USD	U.S. Dollar	

TABLE B.1 Currencies and Currency Codes

С

# **Country Codes**

# **NOTE:** This table lists country codes defined by <u>ISO 3166-1</u>.

## Table 1: Country Codes

Country	Code
AFGHANISTAN	AF
ÅLAND ISLANDS	AX
ALBANIA	AL
ALGERIA	DZ
AMERICAN SAMOA	AS
ANDORRA	AD
ANGOLA	AO
ANGUILLA	AI
ANTARCTICA	AQ
ANTIGUA AND BAR- BUDA	AG
ARGENTINA	AR
ARMENIA	AM
ARUBA	AW
AUSTRALIA	AU
AUSTRIA	AT
AZERBAIJAN	AZ
BAHAMAS	BS
BAHRAIN	BH
BANGLADESH	BD
BARBADOS	BB

Country	Code
BELARUS	BY
BELGIUM	BE
BELIZE	ΒZ
BENIN	BJ
BERMUDA	BM
BHUTAN	BT
BOLIVIA	BO
BOSNIA AND HERZE- GOVINA	BA
BOTSWANA	BW
BOUVET ISLAND	BV
BRAZIL	BR
BRITISH INDIAN OCEAN TERRITORY	ΙΟ
BRUNEI DARUSSALAM	BN
BULGARIA	BG
BURKINA FASO	BF
BURUNDI	BI
CAMBODIA	KH
CAMEROON	СМ
CANADA	CA
CAPE VERDE	CV
CAYMAN ISLANDS	KY

Country	Code	Country	Code
CENTRAL AFRICAN	CF	EQUATORIAL GUINEA	GQ
REPUBLIC		ERITREA	ER
CHAD	TD	ESTONIA	EE
CHILE	CL	ETHIOPIA	ET
CHINA	CN	FALKLAND ISLANDS	FK
CHRISTMAS ISLAND	CX	(MALVINAS)	
COCOS (KEELING)	CC	FAROE ISLANDS	FO
ISLANDS	<b>GO</b>	FIJI	FJ
COLOMBIA	CO	FINLAND	FI
COMOROS	KM	FRANCE	FR
CONGO	CG	FRENCH GUIANA	GF
CONGO, THE DEMO- CRATIC REPUBLIC OF	CD	FRENCH POLYNESIA	PF
THE		FRENCH SOUTHERN	TF
COOK ISLANDS	СК	TERRITORIES	
COSTA RICA	CR	GABON	GA
COTE D'IVOIRE	CI	GAMBIA	GM
CROATIA	HR	GEORGIA	GE
CUBA	CU	GERMANY	DE
CYPRUS	СҮ	GHANA	GH
CZECH REPUBLIC	CZ	GIBRALTAR	GI
DENMARK	DK	GREECE	GR
DJIBOUTI	DJ	GREENLAND	GL
DOMINICA	DM	GRENADA	GD
DOMINICAN REPUBLIC	DO	GUADELOUPE	GP
ECUADOR	EC	GUAM	GU
EGYPT	EG	GUATEMALA	GT
EL SALVADOR	SV	GUERNSEY	GG
LL JALVADUN	40		

Country	Code	C
GUINEA	GN	K
GUINEA-BISSAU	GW	K
GUYANA	GY	K
HAITI	HT	L
HEARD ISLAND AND MCDONALD ISLANDS	HM	C L
HOLY SEE (VATICAN CITY STATE)	VA	L L
HONDURAS	HN	L
HONG KONG	НК	L
HUNGARY	HU	H
ICELAND	IS	L
INDIA	IN	L
INDONESIA	ID	Ľ
IRAN, ISLAMIC REPUB- LIC OF	IR	M M
IRAQ	IQ	F
IRELAND	IE	R
ISLE OF MAN	IM	Μ
ISRAEL	IL	Μ
ITALY	IT	Μ
JAMAICA	JM	Μ
JAPAN	JP	Μ
JERSEY	JE	Μ
JORDAN	JO	Μ
KAZAKHSTAN	KZ	Μ
KENYA	KE	Μ
KIRIBATI	KI	M
KOREA, DEMOCRATIC	KP	Μ
PEOPLE'S REPUBLIC OF		Μ

KYRGYZSTANKGLAO PEOPLE'S DEMO- CRATIC REPUBLICLALATVIALVLEBANONLBLESOTHOLSLIBERIALRLIBYAN ARAB JAMA- HIRIYALYLIECHTENSTEINLILITHUANIALTLUXEMBOURGLUMACAOMOMACEDONIA, THE FORMER YUGOSLAV REPUBLIC OFMKMALAWIMWMALAYSIAMYMALIMIMARSHALL ISLANDSMHMAURITANIAMRMAURITANIAMRMAURITIUSMU	Country	Code
KYRGYZSTANKGLAO PEOPLE'S DEMO- CRATIC REPUBLICLALATVIALVLEBANONLBLESOTHOLSLIBERIALRLIBYAN ARAB JAMA- HIRIYALYLIECHTENSTEINLILITHUANIALTLUXEMBOURGLUMACAOMOMACEDONIA, THE FORMER YUGOSLAV REPUBLIC OFMKMALAWIMWMALAYSIAMYMALIMIMARSHALL ISLANDSMHMAURITANIAMRMAURITANIAMIMAURITIUSMU	KOREA, REPUBLIC OF	KR
LAO PEOPLE'S DEMO- CRATIC REPUBLIC LA LATVIA LV LEBANON LB LESOTHO LS LIBERIA LR LIBERIA LR LIBYAN ARAB JAMA- HIRIYA LI LICHTENSTEIN LI LITHUANIA LT LUXEMBOURG MO MACAO MO MACEDONIA, THE FORMER YUGOSLAV REPUBLIC OF MK FORMER YUGOSLAV REPUBLIC OF MG MADAGASCAR MG MALAWI MW MALAYSIA MY MALDIVES MV MALI ML MALTA MI MARSHALL ISLANDS MH MAURITANIA MR MAURITIUS MU	KUWAIT	KW
CRATIC REPUBLIC LATVIA LV LEBANON LB LESOTHO LS LIBERIA LR LIBERIA LR LIBYAN ARAB JAMA-LY HIRIYA LI LICHTENSTEIN LI LITHUANIA LT LUXEMBOURG LU MACAO MO MACEDONIA, THE FORMER YUGOSLAV REPUBLIC OF MK FORMER YUGOSLAV REPUBLIC OF MK MALAYSIA MG MALAWI MK MALAYSIA MY MALDIVES MV MALI SLANDS MH MARTINIQUE MQ MAURITANIA MR	KYRGYZSTAN	KG
LEBANONLBLESOTHOLSLIBERIALRLIBERIALYLIBYAN ARAB JAMA- HIRIYALYLIECHTENSTEINLILITHUANIALTLUXEMBOURGLUMACAOMOMACEDONIA, THE FORMER YUGOSLAV REPUBLIC OFMKMADAGASCARMGMALAWIMWMALAYSIAMYMALIMLMARSHALL ISLANDSMHMAURITANIAMRMAURITINIQUEMQMAURITINIQUEYT	LAO PEOPLE'S DEMO- CRATIC REPUBLIC	LA
LESOTHO LS LIBERIA LR LIBERIA LY HIRIYA LY HIRIYA LY LIECHTENSTEIN LI LITHUANIA LT LUXEMBOURG LU MACAO MO MACEDONIA, THE FORMER YUGOSLAV REPUBLIC OF MK MADAGASCAR MG MALAWI MW MALAYSIA MY MALDIVES MV MALI ML MALTA MI MALTA MI MARSHALL ISLANDS MH MAURITANIA MR MAURITIUS MU	LATVIA	LV
LIBERIALRLIBERIALYLIBYAN ARAB JAMA- HIRIYALYLIECHTENSTEINLILITHUANIALTLUXEMBOURGLUMACAOMOMACEDONIA, THE FORMER YUGOSLAV REPUBLIC OFMKMADAGASCARMGMALAWIMWMALAYSIAMYMALIMLMALTAMIMARSHALL ISLANDSMHMAURITANIAMQMAURITANIAMIMAURITANIAMIMAURITIUSMUMAYOTTEYT	LEBANON	LB
LIBYAN ARAB JAMA- LIECHTENSTEIN LI LITHUANIA LT LUXEMBOURG LU MACAO MO MACEDONIA, THE FORMER YUGOSLAV REPUBLIC OF MADAGASCAR MG MALAWI MW MALAYSIA MY MALDIVES MV MALI ISLANDS MH MARSHALL ISLANDS MH MAURITANIA MR MAURITIUS MU	LESOTHO	LS
HIRIYA LIECHTENSTEIN LI LITHUANIA LT LUXEMBOURG LU MACAO MO MACEDONIA, THE FORMER YUGOSLAV REPUBLIC OF MADAGASCAR MG MALAWI MW MALAYSIA MY MALDIVES MV MALI ML MALTA MI MARSHALL ISLANDS MH MARTINIQUE MQ MAURITANIA MR MAURITIUS MU	LIBERIA	LR
LITHUANIA LT LUXEMBOURG LU MACAO MO MACEDONIA, THE FORMER YUGOSLAV REPUBLIC OF MADAGASCAR MG MALAWI MW MALAYSIA MY MALDIVES MV MALI ML MALTA MT MARSHALL ISLANDS MH MARTINIQUE MQ MAURITANIA MR MAURITIUS MU	LIBYAN ARAB JAMA- HIRIYA	LY
LUXEMBOURG LU MACAO MO MACEDONIA, THE FORMER YUGOSLAV REPUBLIC OF MADAGASCAR MG MALAWI MW MALAYSIA MY MALDIVES MV MALI ML MALTA MI MARSHALL ISLANDS MH MARTINIQUE MQ MAURITANIA MR MAURITIUS MU	LIECHTENSTEIN	LI
MACAO MO MACEDONIA, THE FORMER YUGOSLAV REPUBLIC OF MK MADAGASCAR MG MALAWI MW MALAYSIA MV MALDIVES MV MALDIVES MV MALI ML MALTA MT MARSHALL ISLANDS MH MARTINIQUE MQ MAURITANIA MR MAURITIUS MU	LITHUANIA	LT
MACEDONIA, THE FORMER YUGOSLAV REPUBLIC OF MADAGASCAR MG MALAWI MW MALAYSIA MY MALDIVES MV MALI ML MALTA MI MARSHALL ISLANDS MH MARTINIQUE MQ MAURITANIA MR MAURITIUS MU MAYOTTE YT	LUXEMBOURG	LU
FORMER YUGOSLAV REPUBLIC OFMADAGASCARMGMALAWIMWMALAYSIAMYMALDIVESMVMALIMLMALTAMTMARSHALL ISLANDSMHMAURITANIAMRMAURITIUSMUMAYOTTEYT	MACAO	MO
MALAWI MW MALAYSIA MY MALDIVES MV MALI ML MALTA MT MARSHALL ISLANDS MH MARTINIQUE MQ MAURITANIA MR MAURITIUS MU MAYOTTE YT	MACEDONIA, THE FORMER YUGOSLAV REPUBLIC OF	МК
MALAYSIA MY MALDIVES MV MALI ML MALTA MT MARSHALL ISLANDS MH MARTINIQUE MQ MAURITANIA MR MAURITIUS MU MAYOTTE YT	MADAGASCAR	MG
MALDIVES MV MALI ML MALTA MT MARSHALL ISLANDS MH MARTINIQUE MQ MAURITANIA MR MAURITIUS MU MAYOTTE YT	MALAWI	MW
MALI ML MALTA MT MARSHALL ISLANDS MH MARTINIQUE MQ MAURITANIA MR MAURITIUS MU MAYOTTE YT	MALAYSIA	MY
MALTA MT MARSHALL ISLANDS MH MARTINIQUE MQ MAURITANIA MR MAURITIUS MU MAYOTTE YT	MALDIVES	MV
MARSHALL ISLANDS MH MARTINIQUE MQ MAURITANIA MR MAURITIUS MU MAYOTTE YT	MALI	ML
MARTINIQUE MQ MAURITANIA MR MAURITIUS MU MAYOTTE YT	MALTA	MT
MAURITANIA MR MAURITIUS MU MAYOTTE YT	MARSHALL ISLANDS	MH
MAURITIUS MU MAYOTTE YT	MARTINIQUE	MQ
MAYOTTE YT	MAURITANIA	MR
-	MAURITIUS	MU
MEXICO MX	MAYOTTE	YT
	MEXICO	MX

Country	Code	Country	Code
MICRONESIA, FEDER-	FM	PALAU	PW
ATED STATES OF MOLDOVA, REPUBLIC	MD	PALESTINIAN TERRI- TORY, OCCUPIED	PS
OF		PANAMA	PA
MONACO	MC	PAPUA NEW GUINEA	PG
MONGOLIA	MN	PARAGUAY	PY
MONTSERRAT	MS	PERU	PE
MOROCCO	MA	PHILIPPINES	PH
MOZAMBIQUE	MZ	PITCAIRN	PN
MYANMAR	MM	POLAND	PL
NAMIBIA	NA	PORTUGAL	PT
NAURU	NR	PUERTO RICO	PR
NEPAL	NP	QATAR	QA
NETHERLANDS	NL	REUNION	RE
NETHERLANDS ANTI- LLES	AN	ROMANIA	RO
NEW CALEDONIA	NC	<b>RUSSIAN FEDERATION</b>	RU
NEW ZEALAND	NZ	RWANDA	RW
NICARAGUA	NI	SAINT HELENA	SH
NIGER	NE	SAINT KITTS AND NEVIS	KN
NIGERIA	NG	SAINT LUCIA	LC
NIUE	NU	SAINT PIERRE AND	PM
NORFOLK ISLAND	NF	MIQUELON	1 111
NORTHERN MARIANA ISLANDS	MP	SAINT VINCENT AND THE GRENADINES	VC
NORWAY	NO	SAMOA	WS
OMAN	OM	SAN MARINO	SM
PAKISTAN	РК		

Country	Code	Country	Code
SAO TOME AND PRINC- IPE	ST	TANZANIA, UNITED REPUBLIC OF	ΤZ
SAUDI ARABIA	SA	THAILAND	TH
SENEGAL	SN	TIMOR-LESTE	TL
SERBIA AND MON- TENEGRO	CS	TOGO	TG
SEYCHELLES	SC	TOKELAU	TK
SIERRA LEONE	SL	TONGA	ТО
SINGAPORE	SG	TRINIDAD AND TOBAGO	TT
SLOVAKIA	SK	TUNISIA	TN
SLOVENIA	SI	TURKEY	TR
SOLOMON ISLANDS	SB	TURKMENISTAN	TM
SOMALIA	SO	TURKS AND CAICOS	TC
SOUTH AFRICA	ZA	ISLANDS	
SOUTH GEORGIA AND THE SOUTH SANDWICH	GS	TUVALU UGANDA	TV UG
ISLANDS	FO	UKRAINE	UA
SPAIN	ES	UNITED ARAB EMIR-	AE
SRI LANKA	LK	ATES	CD
SUDAN	SD	UNITED KINGDOM	GB
SURINAME	SR	UNITED STATES	US
SVALBARD AND JAN MAYEN	SJ	UNITED STATES MINOR OUTLYING ISLANDS	UM
SWAZILAND	SZ	URUGUAY	UY
SWEDEN	SE	UZBEKISTAN	UZ
SWITZERLAND	СН	VANUATU	VU
SYRIAN ARAB REPUB-	SY	VENEZUELA	VE
LIC		VIET NAM	VN
TAIWAN, PROVINCE OF CHINA	TW	VIRGIN ISLANDS, BRIT- ISH	VG
TAJIKISTAN	TJ		

Country	Code
VIRGIN ISLANDS, U.S.	VI
WALLIS AND FUTUNA	WF
WESTERN SAHARA	EH
YEMEN	YE
ZAMBIA	ZM
ZIMBABWE	ZW

## Index

## Α

ACTION parameter 12, 55, 62, 66, 76, 77, 79 ADDROVERRIDE parameter 59 ADJUSTMENTAMT parameter 63 AMT parameter 12 AMTparameter 55, 67, 72, 74, 75, 81 application testing 52 Australian Dollar 85 AVSADDR parameter 66

#### В

BA\_CUSTOM parameter 56, 77, 78 BA DESC parameter 56, 77, 78 Baht 86 BAID parameter 23, 27, 29, 30, 70, 77, 78, 83 billing agreement message flow when obtaining with purchase 22, 26 updating 29 with a customer purchase 21 without a customer purchase 21 billing agreements canceling 29 using with reference transactions 19 billing types 20 **BILLINGTYPE** parameter 56 BILLTONAME parameter 65 Brazilian Real 85 BUTTONSOURCE parameter 67, 80

#### С

Canadian Dollar 85 CANCELURL parameter 13, 56 CAPTURECOMPLETE parameter 38, 76 CITY parameter 65 COLOR parameter 60 CORRELATIONID parameter 42 COUNTRYCODE parameter 65 currency code format 57, 58, 68, 69, 81, 82 currency codes 85 CURRENCY parameter 55, 80 CUSTIP parameter 79 CUSTOM parameter 59, 64, 67, 80 Customer Support 7 CVV2MATCH parameter 43 Czech Koruna 85

## D

Danish Krone 85 DISCOUNT parameter 63, 82 Dollar 85, 86

#### Ε

EMAIL parameter 61, 62 Euro 85 Express Checkout ACTION values 12 overview of process 9 Set Express Checkout example 12 Express Checkout flow 11

### F

FEEAMT parameter 71 FIRSTNAME parameter 63, 78 Forint 85 Franc 85 FREIGHTAMT parameter 82

#### Η

HANDLINGAMT parameter 82 HDRBACKCOLOR parameter 60 HDRBORDERCOLOR parameter 60 HDRIMG parameter 60 Hong Kong Dollar 85 Hungarian Forint 85

## 

INVNUM parameter 59, 64, 67, 80 Israeli New Sheqel 85 ITEMAMT parameter 81

#### J

Japanese Yen 85

### Κ

Koruna 85 Krona 85 Krone 85

#### L

L\_BILLINGAGREEMENTDESCRIPTIONn parameter 56 L\_BILLINGTYPEn parameter 56 L\_COSTn parameter 57, 81 L\_DESCn parameter 57, 80 L\_NAMEn parameter 57, 80 L\_QTYn parameter 57, 81 L\_TAXAMTn parameter 57, 68, 81 LASTNAME parameter 63, 78 LOCALECODE parameter 60

#### Μ

Malaysian Ringgit 85 MAXAMT parameter 59 MEMO parameter 75 MerchantInitiatedBilling 20 Mexican Peso 85

#### Ν

New Dollar 85 New Sheqel 85 New Zealand Dollar 85 Norwegian Krone 85 NOSHIPPING parameter 59 NOTE parameter 63, 71, 75 NOTIFYURL parameter 67, 80

## 0

operation testing 52 ORDERDESC parameter 59, 67, 80 ORIGID parameter 30, 72, 73, 74, 75

#### Ρ

PAGESTYLE parameter 60 PARTNER parameter 54 PAYERID in RETURNURL 15 PAYERID parameter 30, 62, 66 PAYERSTATUS parameter 63, 78 Payflow parameter CURRENCY 55,80 MEMO 75 Payflow parameters ACTION 12, 14, 15, 55, 62, 66, 79 **ADDROVERRIDE 59** AMT 12, 15, 55, 67, 72, 74, 75, 81 AVSADDR 66 BA CUSTOM 56 BA\_DESC 56, 77, 78 BAID 70, 77, 78, 83 **BILLINGTYPE 56** BILLTONAME 65 BUTTONSOURCE 67,80 CALCELURL 13 CANCELURL 56 CAPTURECOMPLETE 38,76 CITY 65 COLOR 60 **CORRELATIONID 42** COUNTRYCODE 65 CUSTIP 79 CUSTOM 59, 64, 67, 80 CVV2MATCH 43 DISCOUNT 63,82 EMAIL 61, 62 FEEAMT 71 FIRSTNAME 63, 78 FREIGHTAMT 82 HANDLINGAMT 82 HDRBACKCOLOR 60 HDRBORDERCOLOR 60

HDRIMG 60 HOSTADDRESS 53 HOSTPORT 53, 54 INVNUM 59, 64, 67, 80 **ITEMAMT 81** L BILLINGAGREEMENTDESCRIPTIONn 56 L BILLINGTYPEn 56 L\_COSTn 57, 81 L\_DESCn 57, 80 L NAMEn 57,80 L\_QTYn 57, 81 L\_TAXAMTn 57, 68, 81 LASTNAME 63,78 LOCALECODE 60 MAXAMT 59 NOSHIPPING 59 NOTE 75 NOTIFYURL 67,80 ORDERDESC 59, 67, 80 ORIGID 44, 72, 73, 74, 75 PAGESTYLE 60 PARMLIST 53 PARTNER 54 PAYERID 15, 62, 66 PAYERSTATUS 63, 78 PAYMENTTYPE 57, 70, 76, 80, 83 PENDINGREASON 71 PNREF 41, 44 PPREF 42, 70, 72, 73, 74, 75, 76 PROXYADDRESS 53, 54 **PROXYLOGON 54 PROXYPASSWORD 54 PROXYPORT 53 REQBILLINGADDRESS 59 REQCONFIRMSHIPPING 80** RESPMSG 42, 45 **RESULT 41, 45 RETURNURL 13, 55** SHIPTOCITY 61, 64, 69, 78, 83 SHIPTOCOUNTRY 61, 64, 70, 78, 79, 83 SHIPTONAME 61, 64, 69, 82 SHIPTOSTATE 61, 64, 69, 79, 83 SHIPTOSTREET 61, 64, 69, 78, 82 SHIPTOSTREET2 61, 64, 69, 78, 83 SHIPTOZIP 61, 64, 70, 79, 83 STATE 65 STREET2 65

TAXAMT 82 TENDER 55, 62, 72, 77 TOKEN 14, 15, 56, 61, 62, 66, 70, 76, 77 TRXTYPE 33, 44, 55, 62, 66, 72, 73, 74, 75, 76, 79 VENDOR 54 ZIP 65 Payflow parameters ADJUSTMENTAMT 63 Payflow parameters NOTE 63 Payflow Test Account 51 PAYMENTTYPE parameter 57, 70, 76, 80, 83 PayPal-supported currencies 85 PENDINGREASON parameter 71 Peso 85 Phillippine Peso 85 PHONENUM parameter 64 PNREF 41 format of value 44 PNREF value 44 Polish Zloty 85 Pound Sterling 85 PPREF parameter 42, 70, 72, 73, 74, 75, 76

#### R

Real 85 recurring billing profile 20 Recurring Payments profile 20 RecurringBilling 20 RecurringPayments 20 redirect 23, 27 reference transaction parameter descriptions 31 reference transactions 19 **REQBILLINGADDRESS** parameter 59 **REQCONFIRMSHIPPING** parameter 80 **RESPMSG** parameter 42 **RESPMSG** value 45 **RESULT 41 RESULT** value 45 **RETURNURL** parameter 55 **RETURNURL**parameter 13 Ringgit 85

## S

sale transaction type 34 SHIPTOCITY parameter 61, 64, 69, 78, 83 SHIPTOCOUNTRY parameter 61, 64, 70, 78, 79, 83 SHIPTONAME parameter 61, 64, 69, 82 SHIPTOSTATE parameter 61, 64, 69, 79, 83 SHIPTOSTREET2 parameter 61, 64, 69, 78, 83 SHIPTOSTREETparameter 61, 64, 69, 78, 82 SHIPTOZIP parameter 61, 64, 70, 79, 83 Singapore Dollar 85 STATE parameter 65 storefront testing 52 STREET 65 STREET2 parameter 65 Swedish Krona 85 Swiss Franc 85

## Т

Taiwan New Dollar 85 TAXAMT parameter 82 **TENDER 66** TENDER parameter 55, 62, 72, 77 testing operation 52 Thai Baht 86 token 22, 26 TOKEN parameter 30, 56, 61, 62, 66, 70, 76, 77 transaction response PNREF parameter 44 **RESPMSG** parameter 45 **RESULT** parameter 45 transactions sale 34 TRXTYPE parameter 28, 29, 55, 62, 66, 72, 73, 74, 75, 76, 79

## U

U.S. Dollar 86

### V

values, billing type 20 VENDOR parameter 54

### Υ

Yen 85

## Ζ

ZIP parameter 65 Zloty 85